Standard Features and Configurable Components (availability may vary by country)

HP ProDesk 405 G6 Desktop Mini PC*



Front

AMD Ryzen™ 4000 Series Processors Configuration

- Type-C[®] SuperSpeed USB 10Gbps signaling rate port (charge 3. support up to 5V/3A)
- 2. (2) Type-A SuperSpeed USB 10Gbps signaling rate port
- 3. Combo Audio Jack with CTIA and headset support
- 4. Dual-state power button
- 5. Hard drive activity light

AMD Ryzen™ & Athlon™ 3000 Series Processors Configuration

2. (2) Type-A SuperSpeed USB 5Gbps signaling rate port

Not Shown

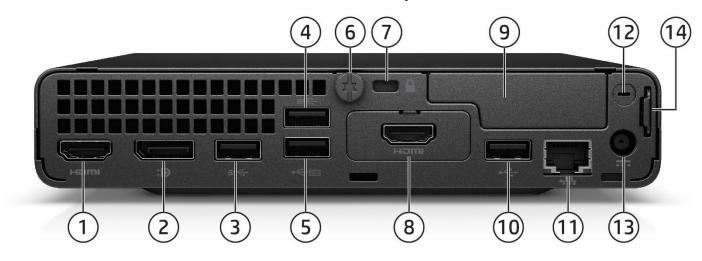
- (2) M.2 (1 as M.2 2230 socket for WLAN/BT and 1 as M.2 2280 socket for storage)
- (1) 2.5" internal storage drive bay

*NOTE: Both series processors have the same general front call outs configuration, except by the call outs #2 and #3



Standard Features and Configurable Components (availability may vary by country)

HP ProDesk 405 G6 Desktop Mini PC*



Rear

AMD Ryzen™ 4000 Series Processors Configuration

- 1. HDMI 1.4
- 2. Dual-Mode DisplayPort™ 1.4 (DP++)
- 3. Type-A SuperSpeed USB 5Gbps signaling rate port
- Type-A SuperSpeed USB 10Gbps signaling rate port (Supporting wake from S4 with keyboard/mouse connected and enabled in BIOS)
- Type-A SuperSpeed USB 10Gbps signaling rate port (Supporting wake from S4 with keyboard/mouse connected and enabled in BIOS)
- 6. Cover release thumbscrew
- 7. Standard cable lock slot (10 mm)

- 8. Flex Port 1, choice of:
 - DisplayPort™
- VGA
- HDMI 2.0a
- Serial¹
- Type-C[®] SuperSpeed USB 10Gbps signaling rate port w/ DisplayPort[™] Alt Mode and power intake via USB Type-C[®] Power Delivery up to 100W
- 9. Flex Port 2² choice of:
 - 2x Type-A Hi-Speed USB 480Mbps signaling rate port
 - Serial
- 10. Type-A SuperSpeed USB 5Gbps signaling rate port
- 11. RJ45 network connector
- 12. External WLAN antenna opening²
- 13. Power connector
- 14. Retractable Padlock loop


AMD Ryzen™ & Athlon™ 3000 Series Processors Configuration

- Type-A SuperSpeed USB 5Gbps signaling rate port (Supporting wake from S4 with keyboard/mouse connected and enabled in BIOS)
- Type-A SuperSpeed USB 5Gbps signaling rate port (Supporting wake from S4/S5 with keyboard/mouse connected and enabled in BIOS)
- *NOTE: Both series processors have the same general rear call outs configuration, except by the call outs #4 and #5
- 1. Sold separately or as an optional feature.
- 2. Must be configured at time of purchase.



Standard Features and Configurable Components (availability may vary by country)

HP ProDesk 405 G6 Small Form Factor PC



Front

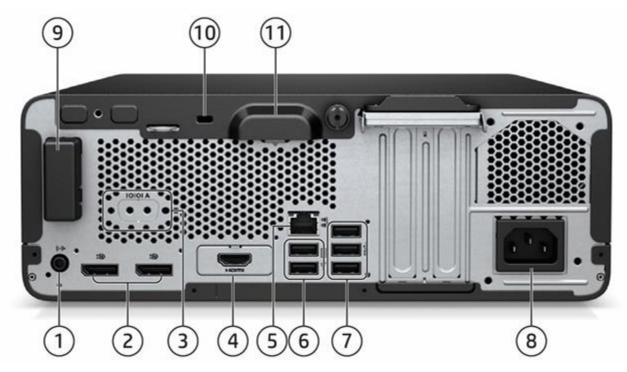
- 1. Slim optical drive (optional)
- 2. SD card 4.0 reader (optional)
- 3. (4) Type-A SuperSpeed USB 5Gbps signaling rate port
- 4. Combo Audio Jack with CTIA and headset support
- 5. Dual-state power button
- 6. Hard drive activity light

Not Shown

- (1) PCI Express x16
- (1) PCI Express x1
- (2) M.2 (1 as M.2 2230 socket for WLAN/BT and 1 as M.2 2280 socket for storage)

Standard Features and Configurable Components (availability may vary by country)

HP ProDesk 405 G6 Small Form Factor PC



Rear

- 1. Audio-out connector
- 2. (2) Dual-Mode DisplayPort™ 1.4 (DP++)
- 3. Serial Port (Optional)
- 4. Flex Port, choice of:
 - DisplayPort™1.4
 VGA
 - HDMI 2.0a Serial
 - Dual Type-A SuperSpeed USB 5Gbps signaling rate
 - Type-CTM SuperSpeed USB 10Gbps signaling rate with DisplayPort[™] Alt mode
- 5. RJ45 network connector

- 6. (2) Type-A Hi-Speed USB 480Mbps signaling rate port (Supporting wake from S4 with keyboard/mouse connected and enabled in BIOS)
- 7. (3) Type-A SuperSpeed USB 5Gbps signaling rate port
- 8. Power cord connector
- 9. Internal WLAN antenna cover (optional)
- 10. Standard cable lock slot
- 11. Integrated accessory cable lock

Not Shown

Port

Optional PS/2 (2 ports) & serial port card¹ (connected with mainboard via flyer cable)

Optional parallel port1

Optional 4 serial port PCIe card1

Bay

- (1) 9.5mm internal optical drive bay
- (1) 3.5" internal storage drive bay or (2) 2.5" internal storage drive bays²

2. SFF can be configured with either (1) 3.5" or (2) 2.5" internal storage drive (2.5-inch drive needs adapter that can only be purchased when configuring the PC from factory with a 2.5" drive)



^{1.} Each of the legacy options will occupy one rear slot.

Standard Features and Configurable Components (availability may vary by country)

AT A GLANCE

- Choice of Small Form Factor and Desktop Mini form factors
- Latest AMD® Ryzen™ PRO and Athlon PRO processors¹ with Radeon™ Vega Graphics
- HP developed and engineered UEFI V2.7 BIOS supporting security, manageability and software image stability
- DASH KVM is available for both SFF and DM
- Choice of Windows 10 Professional, Windows 10 Home, and FreeDOS
- Integrated 10/100/1000 Ethernet Controller, with optional Wi-Fi 6 (802.11ax) and Wi-Fi 5 (802.11ac) and Bluetooth®
- Up to 64GB of DDR4 Synchronous Dynamic Random Access Memory (SDRAM)
- Support for up to three video outputs via two standard video connectors and an optional third video port connector which provides the following choices: DisplayPort™, HDMI™, VGA, or USB Type-C® with DisplayPort™ Output
- Reduce clutter on DM with single cable connection for power and video through USB Type-C[®] enabled displays with the
 optional USB Type-C[®] port w/ DisplayPort Alt Mode and power intake via USB Type-C[®] Power Delivery up to 100W; reduce
 desktop footprint with the DM mounted behind a USB Type-C[®] enabled display or enable a "All-in-One" experience by
 docking into HP Mini-in-One 24 Display
- Optional Serial port available on all form factors
- Multiple HDD data drives set up in a SATA RAID array for MT/SFF and support RAID 1 configured from factory.
- Optimized chassis design for SFF enabling dual 2.5" internal storage drives
- Integrated accessory cable lock helps secure cabled mouse and keyboard on SFF
- Trusted Platform Module (TPM) 2.0²
- HP BIOSphere Gen6
- HP Client Security Manager Gen6
- HP Sure Click
- HP Manageability Integration Kit Gen4
- HP Image Assistant Gen5
- HP Support Assistant
- High efficiency energy saving power supply
- ENERGY STAR® certified. EPEAT ® 2019 registered where applicable. EPEAT ® registration varies by country. See http://www.epeat.net for registration status by country.⁴
- Low halogen³
- Dust filter available
- Protected by HP Services, including limited warranties up to 3-3-3 (terms and conditions vary by country; certain restrictions and exclusions apply); Care Packs available with up to 5 years Next Business Day Onsite Hardware Support
- Compliance with CE (Class B) / FCC (Class B) / UL (UL60950-1 / UL62368-1) / CSA (CSA C22.2 No.60950-1-07 / CSA C22.2 No. 62368-1-14) / ICES-003 / CCC / VCCI (Class B) / KCC (Class B)
- 1. Multi core is designed to improve performance of certain software products. Not all customers or software applications will necessarily benefit from use of this technology. Performance and clock frequency will vary depending on application workload and your hardware and software configurations. AMD's numbering, branding and/or naming is not a measurement of higher performance
- 2. In some scenarios, machines pre-configured with Windows OS might ship with TPM turned off
- 3. External power supplies, power cords, cables and peripherals are not low halogen. Service parts obtained after purchase may not be low halogen.
- 4. Based on US EPEAT® registration according to IEEE 1680.1-2018 EPEAT®. Status varies by country. Visit http://www.epeat.net for more information.

NOTE: See important legal disclosures for all listed specs in their respective features sections.



Standard Features and Configurable Components (availability may vary by country)

PRODUCT NAME

HP ProDesk 405 G6 Desktop Mini PC HP ProDesk 405 G6 Small Form Factor PC

OPERATING SYSTEM

Preinstalled Windows® 10 Pro 64 – HP recommends Windows 10 Pro 1

Windows® 10 Pro 64 (National Academic License)^{1,2}

Windows® 10 Home 641

FreeDOS

Web Support Windows® 10 Enterprise 64 (Web Support)¹

- 1. Not all features are available in all editions or versions of Windows. Systems may require upgraded and/or separately purchased hardware, drivers, software or BIOS update to take full advantage of Windows functionality. Windows 10 is automatically updated, which is always enabled. ISP fees may apply and additional requirements may apply over time for updates. See http://www.windows.com/.
- 2. Some devices for academic use will automatically be updated to Windows 10 Pro Education with the Windows 10 Anniversary Update. Features vary: see https://aka.ms/ProEducation for Windows 10 Pro Education feature information.

NOTE: Your product does not support Windows 8 or Windows 7. In accordance with Microsoft's support policy, HP does not support the Windows® 8 or Windows 7 operating system on products configured with Intel® and AMD® 7th generation and forward processors or provide any Windows® 8 or Windows 7 drivers on http://www.support.hp.com. A full list of HP products and the Windows 10 versions tested is available on the HP support website. https://support.hp.com/us-en/document/c05195282

Supported Versions

HP tested Windows 10, version 1809 on this platform. For testing information on newer versions of Windows 10, please see https://support.hp.com/document/c05195282

CHIPSET

AMD® PRO 565 X X



Standard Features and Configurable Components (availability may vary by country)

PROCESSORS

AMD® Ryzen™ 4000 Series Processors	DM	SFF
AMD® Ryzen™ 7 PRO 4750G		
65W, 8 Cores, 16 threads		
3.6 GHz base frequency, up to 4.4 GHz max.		
384 KB L1 cache, 4 MB L2 cache, 8 MB L3 cache		X
Integrated Radeon™ Graphics (8 Cores, 2100MHz)		
Supports DDR4 memory up to 3200 MT/s data rate		
AMD® Ryzen™ 7 PRO 4750GE		
35W, 8 Cores, 16 threads		
3.1 GHz base frequency, up to 4.3 GHz max.		
384 KB L1 cache, 4 MB L2 cache, 8 MB L3 cache	X	
Integrated Radeon™ Graphics (8 Cores, 2100MHz)		
Supports DDR4 memory up to 3200 MT/s data rate		
AMD® Ryzen™ 7 4700G		
65W, 8 Cores, 16 threads		
3.6 GHz base frequency, up to 4.4 GHz max.		
512 KB L1 cache, 4 MB L2 cache, 8 MB L3 cache		Х
Integrated Radeon™ Graphics (8 Cores, 2100MHz)		
Supports DDR4 memory up to 3200 MT/s data rate		
AMD® Ryzen™ 7 4700GE		
35W, 8 Cores, 16 threads		
3.1 GHz base frequency, up to 4.3 GHz max.		
512 KB L1 cache, 4 MB L2 cache, 8 MB L3 cache	X	
Integrated Radeon™ Graphics (8 Cores, 2100MHz)		
Supports DDR4 memory up to 3200 MT/s data rate		
AMD® Ryzen™ 5 PRO 4650G		
65W, 6 Cores, 12 threads 3.7 GHz base frequency, up to 4.2 GHz max.		
384 KB L1 cache, 3 MB L2 cache,8 MB L3 cache		X
Integrated Radeon™ Graphics (7 Cores, 1900MHz)		
Supports DDR4 memory up to 3200 MT/s data rate		
AMD® Ryzen™ 5 PRO 4650GE		
35W, 6 Cores, 12threads		
3.5 GHz base frequency, up to 4.2 GHz max.		
384 KB L1 cache, 3 MB L2 cache, 8 MB L3 cache	X	
Integrated Radeon™ Graphics (7 Cores, 1900MHz)		
Supports DDR4 memory up to 3200 MT/s data rate		
AMD® Ryzen™ 5 4600G		
65W, 6 Cores, 12 threads		
3.7 GHz base frequency, up to 4.2 GHz max.		x
384 KB L1 cache, 3 MB L2 cache,8 MB L3 cache		Α
Integrated Radeon™ Graphics (7 Cores, 1900MHz)		
Supports DDR4 memory up to 3200 MT/s data rate		
AMD® Ryzen™ 5 4600GE		
35W, 6 Cores, 12threads		
3.5 GHz base frequency, up to 4.2 GHz max.	x	
384 KB L1 cache, 3 MB L2 cache, 8 MB L3 cache	_ ^	
Integrated Radeon™ Graphics (7 Cores, 1900MHz)		
Supports DDR4 memory up to 3200 MT/s data rate		



Standard Features and Configurable Components (availability may vary by country)

AMD® Ryzen™ 3 PRO 4350G 65W, 4 Cores, 8 threads 3.8 GHz base frequency, up to 4.0 GHz max. 384 KB L1 cache, 2 MB L2 cache, 4 MB L3 cache Integrated Radeon™ Graphics (6 Cores, 1700MHz) Supports DDR4 memory up to 3200 MT/s data rate		х
AMD® Ryzen™ 3 PRO 4350GE 35W, 4 Cores, 8 threads 3.5 GHz base frequency, up to 4.0 GHz max. 384 KB L1 cache, 2 MB L2 cache, 4 MB L3 cache Integrated Radeon™ Graphics (6 Cores, 1700MHz) Supports DDR4 memory up to 3200 MT/s data rate	x	
AMD® Ryzen™ 3 4300G 65W, 4 Cores, 8 threads 3.8 GHz base frequency, up to 4.0 GHz max. 256 KB L1 cache, 2 MB L2 cache, 4 MB L3 cache Integrated Radeon™ Graphics (6 Cores, 1700MHz) Supports DDR4 memory up to 3200 MT/s data rate		x
AMD® Ryzen™ 3 4300GE 35W, 4 Cores, 8 threads 3.5 GHz base frequency, up to 4.0 GHz max. 256 KB L1 cache, 2 MB L2 cache, 4 MB L3 cache Integrated Radeon™ Graphics (6 Cores, 1700MHz) Supports DDR4 memory up to 3200 MT/s data rate	х	

AMD® Ryzen™ 3000 Series Processors	<u>DM</u>	<u>SFF</u>
APU AMD Ryzen™ 5 PRO 3400G 65W, 4 Cores, 8 threads 3.7 GHz base frequency, up to 4.2 GHz max. 384 KB L1 cache, 2 MB L2 cache, 4 MB L3 cache Integrated Radeon™ Vega 11 Graphics Supports DDR4 memory up to 2933 MT/s data rate		x
APU AMD Ryzen™ 5 PRO 3400GE 35W, 4 Cores, 8 threads 3.3 GHz base frequency, up to 4.0 GHz max. 384 KB L1 cache, 2 MB L2 cache, 4 MB L3 cache Integrated Radeon™ Vega 11 Graphics Supports DDR4 memory up to 2933 MT/s data rate	х	
APU AMD Ryzen™ 5 PRO 3350G 65W, 4 Cores, 8 threads 3.6 GHz base frequency, up to 4.0 GHz max. 384 KB L1 cache, 2 MB L2 cache, 4 MB L3 cache Integrated Radeon™ Graphics Supports DDR4 memory up to 2933 MT/s data rate		X
APU AMD Ryzen™ 5 PRO 3350GE 35W, 4 Cores, 8 threads 3.3 GHz base frequency, up to 3.9 GHz max. 384 KB L1 cache, 2 MB L2 cache, 4 MB L3 cache Integrated Radeon™ Graphics Supports DDR4 memory up to 2933 MT/s data rate	х	



Standard Features and Configurable Components (availability may vary by country)

APU AMD Ryzen™ 3 PRO 3200G 65W, 4 Cores, 4 threads 3.6 GHz base frequency, up to 4.0 GHz max. 384 KB L1 cache, 2 MB L2 cache, 4 MB L3 cache Integrated Radeon™ Vega 8 Graphics Supports DDR4 memory up to 2933 MT/s data rate		х
APU AMD Ryzen™ 3 PRO 3200GE 35W, 4 Cores, 4 threads 3.3 GHz base frequency, up to 3.8 GHz max. 384 KB L1 cache, 2 MB L2 cache, 4 MB L3 cache Integrated Radeon™ Vega 8 Graphics Supports DDR4 memory up to 2933 MT/s data rate	x	

AMD® Athlon™ 3000 Series Processors	<u>DM</u>	<u>SFF</u>
APU AMD Athlon™ Gold PRO 3150G 65W, 4 Cores, 4 threads 3.5 GHz base frequency, up to 3.9 GHz max. 384 KB L1 cache, 2 MB L2 cache, 4 MB L3 cache Integrated Radeon™ Graphics Supports DDR4 memory up to 2933 MT/s data rate		x
APU AMD Athlon™ Gold PRO 3150GE 35W, 4 Cores, 4 threads 3.3 GHz base frequency, up to 3.8 GHz max. 384 KB L1 cache, 2 MB L2 cache, 4 MB L3 cache Integrated Radeon™ Graphics Supports DDR4 memory up to 2933 MT/s data rate	X	
APU AMD Athlon™ Silver PRO 3125GE 35W, 2 Cores, 4 threads 3.4 GHz base frequency 384 KB L1 cache, 1 MB L2 cache, 4 MB L3 cache Integrated Radeon™ Graphics Supports DDR4 memory up to 2666 MT/s data rate	х	

^{1:} Multi-core is designed to improve performance of certain software products. Not all customers or software applications will necessarily benefit from use of this technology. Performance and clock frequency will vary depending on application workload and your hardware and software configurations. AMD's numbering, is not a measurement of Clock speed.

NOTE: Memory speed 2400, 2666, 2933 and 3200 MT/s can be achieved via two DIMMs per channel (2DPC) when populated with the same part number.



Standard Features and Configurable Components (availability may vary by country)

GRAPHICS

Integrated Graphics	<u>DM</u>	<u>SFF</u>
AMD Radeon™ Graphics	Х	X
Optional Discrete Graphics Solutions	<u>DM</u>	<u>SFF</u>
AMD® Radeon™ R7 430 2GB 2DP		Х
AMD® Radeon™ R7 430 2GB DP+VGA		Х
AMD® Radeon™ RX 550X 4GB DP+HDMI		X

ters and Cables	<u>DM</u>	<u>SFF</u>
HP DisplayPort™ Cable	X	X
HP DisplayPort™ to DVI-D Adapter	X	Х
HP DisplayPort™ to HDMI True 4K Adapter	Х	Х
HP DisplayPort™ to VGA Adapter	X	X
HP USB to Serial Port Adapter	х	Х

STORAGE

3.5 inch SATA Hard Disk Drives (HDD)*	<u>DM</u>	<u>SFF</u>
500GB 7200RPM 3.5in SATA HDD		X
1TB 7200RPM 3.5in SATA HDD		X
2TB 7200RPM 3.5in SATA HDD		X

^{*} For hard drives and solid state drives, GB = 1 billion bytes. TB = 1 trillion bytes. Actual formatted capacity is less. Up to 36 GB (for Windows 10) of system disk is reserved for the system recovery software.

5 inch SATA Hard Disk Drives (HDD)*	<u>DM</u>	<u>SFF</u>
500GB 7200RPM 2.5in SATA HDD	Х	Х
1TB 7200RPM 2.5in SATA HDD	X	X
1TB 5400RPM 2.5in SATA HDD	Х	Х
2TB 5400RPM 2.5in SATA HDD	X	X
500GB 7200RPM 2.5in Self Encrypted OPAL2 SATA HDD	X	Х
500GB 7200RPM 2.5in Self Encrypted Federal Information Processing Standard SATA HDD	Х	Х

^{*} For hard drives and solid state drives, GB = 1 billion bytes. TB = 1 trillion bytes. Actual formatted capacity is less. Up to 36 GB (for Windows 10) of system disk is reserved for the system recovery software.

PCIe NMVe Solid State Drives (SSD)*	<u>DM</u>	<u>SFF</u>
256GB M.2 2280 PCIe NVMe SSD	Х	X
512GB M.2 2280 PCIe NVMe SSD	Х	X
128GB M.2 2280 PCIe NVMe Three Layer Cell SSD	Х	X
256GB M.2 2280 PCIe NVMe Three Layer Cell SSD	X	X
512GB M.2 2280 PCIe NVMe Three Layer Cell SSD	Х	X
1TB M.2 2280 PCIe NVMe Three Layer Cell SSD	X	X
2 TB M.2 2280 PCIe NVMe Three Layer Cell SSD	Х	X



Standard Features and Configurable Components (availability may vary by country)

256GB M.2 2280 PCIe NVMe Self Encrypted OPAL2 Three Layer Cell SSD	Х	Х
512GB M.2 2280 PCIe NVMe Self Encrypted OPAL2 Three Layer Cell SSD	X	X

^{*} For hard drives and solid state drives, GB = 1 billion bytes. TB = 1 trillion bytes. Actual formatted capacity is less. Up to 36 GB (for Windows 10) of system disk is reserved for the system recovery software.

Optical Disc Drives	<u>DM</u>	<u>SFF</u>
HP 9.5mm Slim DVD-ROM Drive ¹		X
HP 9.5mm Slim DVD Writer Drive ²		X
HP 9.5mm Slim Blu-Ray Writer Drive ³		X

^{1.} HD-DVD disks cannot be played on this drive. No support for DVD-RAM. Actual speeds may vary. Don't copy copyright-protected materials. Double Layer discs can store more data than single layer discs. Discs burned with this drive may not be compatible with many existing single-layer DVD drives and players.

^{3.} With Blu-Ray, certain disc, digital connection, compatibility and/or performance issues may arise, and do not constitute defects in the product. Flawless playback on all systems is not guaranteed. In order for some Blu-ray titles to play, they may require a DVI or HDMI digital connection and your display may require HDCP support. HD-DVD movies cannot be played on this Desktop PC.

Media Card Reader		<u>SFF</u>	
SD 4.0 with 5-in-1 Interface (Supports SD, SDXC, SDHC, UHS-I, UHS-II)		Х	

MEMORY

Mem

	<u>DM</u>	<u>SFF</u>
DDR4-2666 (Transfer rates up to 2666 MT/s), 64 GB, 2 SODIMM	X	
DDR4-2666 (Transfer rates up to 2666 MT/s), 64 GB, 2 DIMM		Х
DDR4-3200 (Transfer rates up to 3200 MT/s), 64 GB, 2 SODIMM	X	
DDR4-3200 (Transfer rates up to 3200 MT/s), 64 GB, 2 DIMM		Х

nory Configuration	<u>DM</u>	<u>SFF</u>
4 GB (4 GB x 1)	Х	X
8 GB (4 GB x 2)	Х	X
8 GB (8 GB x 1)	Х	X
16 GB (8 GB x 2)	Х	X
16 GB (16 GB x 1)	Х	X
32 GB (16 GB x 2)	Х	X
32 GB (32 GB x 1)	Х	X
64 GB (32 GB x 2)	Х	Х

NOTE: For systems configured with more than 3 GB of memory and a 32-bit operating system, all memory may not be available due to system resource requirements. Addressing memory above 4 GB requires a 64-bit operating system.

NOTE: Memory modules support data transfer rates up to 2666 MT/s and 3200 MT/s respectively depending on memory module used; actual data rate is determined by the system's configured processor. See processor specifications for supported memory data rate.

NOTE: All memory slots are customer accessible / upgradeable.

NOTE: Memory speed 2400, 2666, 2933 and 3200 MT/s can be achieved via two DIMMs per channel (2DPC) when populated with the same part number.



^{2.} Don't copy copyright-protected materials.

Standard Features and Configurable Components (availability may vary by country)

NETWORKING/COMMUNICATIONS

Ethernet (RJ-45)		<u>SFF</u>
Realtek RTL8111FPH-CG Gigabit Network Connection (standard)		X
Intel® I210-T1 PCIe x1 Gigabit Network Interface Card (optional)		X
Wireless ¹		
Realtek 8852AE Wi-Fi 6 and Bluetooth® M.2 Combo Card²	Х	
Realtek RTL8822CE 802.11ac 2x2 with Bluetooth® M.2 Combo Card	X	X
Realtek RTI 8821CE 802 11ac 1x1 with Bluetooth® M 2 Combo Card	X	x

^{1.} Wireless access point and Internet service required and not included. Availability of public wireless access points limited.

KEYBOARDS AND POINTING DEVICES

eyboards	<u>DM</u>	<u>SFF</u>
HP PS/2 Business Slim Standalone Wired Keyboard		X
HP Wired Desktop 320K Keyboard	X	Х
HP USB Business Slim Wired SmartCard CCID Keyboard	X	Х
HP USB & PS/2 Washable Standalone Wired Keyboard	Х	X
HP USB Wired Keyboard	Х	Х
HP Universal USB Wired Keyboard	Х	X
	•	
eyboard & Mouse Combo	<u>DM</u>	<u>SFF</u>
HP Business Slim Wireless Keyboard and Mouse	Х	X
HP USB PS/2 Washable Keyboard and Mouse Wired	Х	Х
louse	<u>DM</u>	<u>SFF</u>
HP PS/2 Mouse		X
HP Wired Desktop 320M Mouse	Х	X
HP USB Optical Wired Mouse	Х	X
HP USB Hardened Optical Wired Mouse	Х	X
HP USB 1000dpi Laser Mouse	Х	Х
HP USB & PS/2 Washable Wired Mouse Standalone	Х	Х
HP USB Fingerprint Mouse	Х	Х

NOTE: Availability may vary by country

SECURITY

	<u>DM</u>	<u>SFF</u>
TPM 2.0 (FW: 7.85) endpoint security controller (Infineon SLB9670) shipped with Windows 10. Common Criteria EAL4+ Certified. FIPS 140-2 Level 2 Certified.	X	X
Intrusion Sensor (Optional)		X



^{2.} Wi-Fi 6 is backwards compatible with prior 802.11 specs. The specifications for Wi-Fi 6 (802.11ax) are draft and are not final. If the final specifications differ from the draft specifications, it may affect the ability of the notebook to communicate with other 802.11ax devices. Only available in countries where 802.11ax is supported.

Standard Features and Configurable Components (availability may vary by country)

Intrusion Sensor (integrated in the system board, can be enabled/disabled through BIOS)	X	
Support for chassis cable lock devices	X (10 mm barrel or smaller)	х
Support for chassis padlocks devices	X	X
SATA port disablement (via BIOS)	X	X
Serial, USB enable/disable (via BIOS)	X	X
Removable media write/boot control	Х	X
Power-on password (via BIOS)	X	X
Setup password (via BIOS)	X	X

PORTS

rnal Slots and Ports	<u>DM</u>	<u>SFF</u>
M.2 PCIe	(1) M.2 PCle	(1) M.2 PCle
	x1 2230 (for	x1 2230 (for
	WLAN)	WLAN)
	(1) M.2 PCIe	(1) M.2 PCIe
	x4 2280 (for	x4 2280 (for
	storage)	storage)
PCI Express v3.0 x1		1
PCI Express v3.0 x16		1
SATA port		3
Integrated SATA storage connector	1	

NOTE: For Desktop Mini with M.2 Storage config, there will be no SATA drive bracket. If you plan to use or upgrade the storage with any 2.5" SATA drive, please select a DM SATA Drive Bracket (available as both factory configured and after market option).

Bays	<u>DM</u>	<u>SFF</u>
9.5mm Slim Optical Disc Drive (ODD)		1
SD Card Reader		1
2.5" Internal Storage Drive	1	2 ¹
3.5" Internal Storage Drive		1 ¹

^{1.} SFF can be configured with either (1) 3.5" or (2) 2.5" internal storage drive (2.5-inch drive needs adapter that can only be purchased when configuring the PC from factory with a 2.5" drive.)

andard User Accessible Ports	<u>D</u>	<u>M</u>	<u>SFF</u>
	4000 Series Processor	3000 Series Processor	
Type-A Hi-Speed USB 480Mbps signaling rate port			2 (rear)
Type-A SuperSpeed USB 5Gbps signaling rate port	2 (rear)	2 (front) 4 (rear)	4 (front) 3 (rear)
Type-A SuperSpeed USB 10Gbps signaling rate port	2 (front) 2 (rear)		
Type-C [®] SuperSpeed USB 10Gbps signaling rate port	1 (front)	1 (front)	



Standard Features and Configurable Components (availability may vary by country)

Video	1 DisplayPort™ 1.4 (rear) 1 HDMI 1.4 (rear)	2 DisplayPort™ 1.4 (rear)
Audio	1 Combo Audio Jack with CTIA and headset support (front)	1 Combo Audio Jack with CTIA and headset support (front)
Network Interface	1 RJ45 (rear)	1 RJ45 (rear)

Rear Configurable Non-PCIe/PCI Slot User Accessible Ports

Flexible Port 1, choice of one of the following:

<u>DM</u>

<u>SFF</u>

Type-A USB		2 Type-A SuperSpeed USB 5Gbps signaling rate port
Type-C [®] USB	1 SuperSpeed USB 10Gbps signaling rate port w/ DisplayPort™ Alt Mode and power intake via USB Type-C® Power Delivery up to 100W	1 SuperSpeed USB 10Gbps signaling rate port w/ DisplayPort™ Alt Mode
Video	1 DisplayPort™ 1.4 <u>or</u> HDMI 2.0a <u>or</u> VGA	1 DisplayPort™ 1.4 <u>or</u> HDMI 2.0a <u>or</u> VGA
Serial (RS-232)	11	1

1. Sold separately or as an optional feature

Flexible Port 2, choice of one of the following:

11	ı۷
•	•

SFF

Type-A USB	2 Hi-Speed USB 480Mbps signaling	
,	rate 1	
Serial (RS-232)	11	11

^{1.} Must be configured at time of purchase

USB SPECIFICATION AND MARKETING NAME MAPPING TABLE

Marketing Name	Technical Terminology
Hi-Speed USB 480Mbps signaling rate	USB 2.0
SuperSpeed USB 5Gbps signaling rate	USB 3.2 Gen 1
SuperSpeed USB 10Gbps signaling rate	USB 3.2 Gen 2
SuperSpeed USB 20Gbps signaling rate	USB 3.2 Gen 2x2

Standard Features and Configurable Components (availability may vary by country)

SOFTWARE COMPONENTS AND APPLICATIONS WITH WINDOWS

Preinstalled Software

HP BIOSphere Gen6¹ HP Secure Erase² HP DriveLock & Automatic DriveLock³ BIOS Update via Network Absolute Persistence Module⁴

Pre-boot Authentication

Software

HP Desktop Support Utilities

HP JumpStarts

HP Notifications

HP Privacy Settings

HSA Fusion for Commercial

HSA Telemetry for Commercial

HP Setup Integrated 00BE

HP Support Assistant⁵

HP Connection Optimizer⁶

HP PC Hardware Diagnostics Windows

Touchpoint Customizer for Commercial

HP Noise Cancellation Software

Buy Office (sold separately)

Xerox® DocuShare® (30 day free trial offer)7

HP Smart Support⁸

Manageability Features

HP Driver Packs (download)9

HP System Software Manager (SSM) (download)

HP BIOS Config Utility (BCU) (download)

HP Client Catalog (download)

HP Manageability Integration Kit for Microsoft System Center Configuration Management Gen5 (download)¹⁰

HP Image Assistant Gen5 (download)

Ivanti Management Suite (download)11

Client Security Software

HP Client Security Manager Gen6¹² HP Power On Authentication Windows Defender¹³

Security Management

Trusted Platform Module TPM 2.0 Embedded Security Chip shipped with Windows 10. (Common Criteria EAL4+ Certified) Serial, USB enable/disable (via BIOS)

Power-on password (via BIOS)

Setup password (via BIOS)

HP Sure Sense¹⁴

HP Sure Click¹⁵

- 1. HP BIOSphere Gen6 is available on select HP Pro and Elite PCs. Features may vary depending on the platform and configurations.
- 2. Secure Erase for the methods outlined in the National Institute of Standards and Technology Special Publication 800-88. "Clear" sanitation method. HP Secure Erase does not support platforms with Intel® Optane™.
- 3. Storage DriveLock does not work with Self Encrypting or Optane based storage
- 4. Absolute firmware module is shipped turned off and can only be activated with the purchase a license subscription and full activation of the software agent. License subscriptions can be purchased for terms ranging multiple years. Service is limited, check with Absolute for availability outside the U.S. Certain conditions apply. For full details visit: https://www.absolute.com/about/legal/agreements/absolute/
 5. HP Support Assistant requires Windows and Internet access.



Standard Features and Configurable Components (availability may vary by country)

- 6. HP Connection Optimizer requires Windows 10
- 7. Simply sign up and start using Xerox® DocuShare® Go. No credit card. No obligation. Data will become unavailable unless a subscription is entered before the end of the 30 day free trial period. See visit http://www.xerox.com/docusharego for details.
- 8. HP Smart Support is available to commercial customers through your HP Service Representative and HP Factory Configuration Services; or it can be downloaded at: http://www.hp.com/smart-support. HP Smart Support automatically collects the telemetry necessary upon initial boot of the product to deliver device-level configuration data and health insights.
- 9. HP Driver Packs not preinstalled, however available for download at http://www.hp.com/go/clientmanagement.
- 10. HP Manageability Integration Kit can be downloaded from http://www8.hp.com/us/en/ads/clientmanagement/overview.html
- 11. Ivanti Management Suite subscription required.
- 12. HP Client Security Manager Gen6 requires Windows and is available on the select HP Elite and Pro PCs.
- 13. Windows Defender Opt in and internet connection required for updates.
- 14. HP Sure Sense requires Windows 10 Pro or Enterprise.
- 15. HP Sure Click requires Windows 10 and supports Microsoft Internet Explorer, Google Chrome™, and Chromium™. Supported attachments include Microsoft Office (Word, Excel, PowerPoint) and PDF files in read only mode, when Microsoft Office or Adobe Acrobat are installed.



Standard Features and Configurable Components (availability may vary by country)

UNIT ENVIRONMENT AND OPERATING CONDITIONS

General Unit Operating Guidelines

- Keep the computer away from excessive moisture, direct moisture and the extremes of heat and cold, to ensure that unit
 is operated within the specified operating range.
- Leave a 10.2 cm (4 in) clearance on all vented sides of the computer to permit the required airflow.
- Never restrict airflow into the computer by blocking any vents or air intakes.
- Do not stack computers on top of each other or place computers so near each other that they are subject to each other's re-circulated or preheated air.
- Occasionally clean the air vents on the front, back, and any other vented side of the computer. Lint, dust and other foreign matter can block the vents and limit the airflow.
- If the computer is to be operated within a separate enclosure, intake and exhaust ventilation must be provided on the enclosure, and the same operating guidelines listed above will still apply.

Temperature Range Operating: 5° to 35° C¹

Non-Operating: -30° to 60° C1

Relative Humidity Operating: 5% to 90% (non-condensing at ambient)

Non-operating: 5% to 90% (non-condensing at ambient)

Maximum Altitude Operating: 5000m

(unpressurized) Non-operating: 50000ft (15240 m)

1. Operating temperature is de-rated 1.0 deg C per 300 m (1000 ft) to 3000 m (10,000 ft) above sea level, no direct sustained sunlight. Maximum rate of change is 10 deg C/Hr. The upper limit may be limited by the type and number of options installed.



Standard Features and Configurable Components (availability may vary by country)

ENVIRONMENTAL & INDUSTRY

HP ProDesk 405 G6 Desktop Mini PC

Eco-Label Certifications		n the process of being certified to tl	he following approvals and may	
& declarations	be labeled with one or more of these marks:			
	• IT ECO declaration			
	• US ENERGY STAR®	ha United States Cas http://www.s		
		he United States. See http://www.e		
	accessories at http://www.	yword generator on HP's 3rd party (option Store for Solar generator	
	• TCO Certified 8.0	np.com/go/options.		
	Teo certifica 6.6			
	*Based on US EPEAT® registration a http://www.epeat.net for more info	according to IEEE 1680.1-2018 EPEAT®. ormation.	Status varies by country. Visit	
Sustainable Impact	• Low halogen ¹			
Specifications	Ocean-Bound Plastic in speak			
		ishions are 100% sustainably sourc	ed and recyclable ³	
	• 75% post-consumer recycled			
	Molded Paper Pulp Cushion in:	side box is 100% sustainably source	ed and recyclable ⁵	
		modules, power cords, cables and perip	herals excluded.Service parts	
	obtained after purchase may not be			
		tic contained in each component varies		
	3. 100% outer box packaging and corrugated cushions made from sustainably sourced certified and recycled fibers.			
	4. Recycled plastic content percentage is based on the definition set in the IEEE 1680.1-2018 standard.			
		rom 100% recycled wood fiber and org		
System Configuration	The configuration used for the B	Energy Consumption and Declared N	Noise Emissions data for the	
	Desktop model is based on a "Typically Configured Desktop".			
Energy Consumption				
(in accordance with US				
ENERGY STAR® test	115VAC, 60Hz	230VAC, 50Hz	100VAC, 60Hz	
method)				
	9.27 W	9.35 W	0.11 M	
Normal Operation (Short		1 9 35 W	9.11 W	
•	9.27 W	3.55 **		
idle) Normal Operation (Long			8 41 W	
idle) Normal Operation (Long idle)	8.57 W	8.65 W	8.41 W	
idle) Normal Operation (Longidle) Sleep	8.57 W 0.65 W	8.65 W 0.67 W	0.62 W	
idle) Normal Operation (Long idle)	8.57 W	8.65 W		
idle) Normal Operation (Long idle) Sleep	8.57 W 0.65 W 0.52 W	8.65 W 0.67 W 0.55 W	0.62 W 0.49 W	
idle) Normal Operation (Long idle) Sleep	8.57 W 0.65 W 0.52 W NOTE: Energy efficiency data listed family. HP computers marked with	8.65 W 0.67 W 0.55 W is for an ENERGY STAR® certified produthe ENERGY STAR® Logo are compliant	0.62 W 0.49 W uct if offered within the model with the applicable U.S.	
idle) Normal Operation (Long idle) Sleep	8.57 W 0.65 W 0.52 W NOTE: Energy efficiency data listed family. HP computers marked with Environmental Protection Agency (8.65 W 0.67 W 0.55 W is for an ENERGY STAR® certified produthe ENERGY STAR® Logo are compliant EPA) ENERGY STAR® specifications for compliant EPA)	0.62 W 0.49 W out if offered within the model with the applicable U.S. computers. If a model family does	
idle) Normal Operation (Long idle) Sleep	8.57 W 0.65 W 0.52 W NOTE: Energy efficiency data listed family. HP computers marked with Environmental Protection Agency (not offer ENERGY STAR® certified c	8.65 W 0.67 W 0.55 W is for an ENERGY STAR® certified producthe ENERGY STAR® Logo are compliant EPA) ENERGY STAR® specifications for configurations, then energy efficiency day	0.62 W 0.49 W uct if offered within the model with the applicable U.S. computers. If a model family does at a listed is for a typically configured	
idle) Normal Operation (Long idle) Sleep	8.57 W 0.65 W 0.52 W NOTE: Energy efficiency data listed family. HP computers marked with Environmental Protection Agency (not offer ENERGY STAR® certified c PC featuring a hard disk drive, a high	8.65 W 0.67 W 0.55 W is for an ENERGY STAR® certified producthe ENERGY STAR® Logo are compliant EPA) ENERGY STAR® specifications for configurations, then energy efficiency dath efficiency power supply, and a Micros	0.62 W 0.49 W uct if offered within the model with the applicable U.S. computers. If a model family does at a listed is for a typically configured coft Windows® operating system.	
idle) Normal Operation (Long idle) Sleep	8.57 W 0.65 W 0.52 W NOTE: Energy efficiency data listed family. HP computers marked with Environmental Protection Agency (not offer ENERGY STAR® certified c PC featuring a hard disk drive, a high	8.65 W 0.67 W 0.55 W is for an ENERGY STAR® certified producthe ENERGY STAR® Logo are compliant EPA) ENERGY STAR® specifications for configurations, then energy efficiency day	0.62 W 0.49 W Out if offered within the model with the applicable U.S. computers. If a model family does at a listed is for a typically configured coft Windows® operating system.	
idle) Normal Operation (Long idle) Sleep Off	8.57 W 0.65 W 0.52 W NOTE: Energy efficiency data listed family. HP computers marked with Environmental Protection Agency (not offer ENERGY STAR® certified c PC featuring a hard disk drive, a hig Search keyword generator on HP's at www.hp.com/go/options	8.65 W 0.67 W 0.55 W is for an ENERGY STAR® certified produthe ENERGY STAR® Logo are compliant EPA) ENERGY STAR® specifications for configurations, then energy efficiency dath efficiency power supply, and a Micros 3rd party option store for solar generat	0.62 W 0.49 W Out if offered within the model with the applicable U.S. computers. If a model family does at a listed is for a typically configured coft Windows® operating system. for accessories	
idle) Normal Operation (Long idle) Sleep Off Heat Dissipation*	8.57 W 0.65 W 0.52 W NOTE: Energy efficiency data listed family. HP computers marked with Environmental Protection Agency (not offer ENERGY STAR® certified c PC featuring a hard disk drive, a hig Search keyword generator on HP's at www.hp.com/go/options 115VAC, 60Hz	8.65 W 0.67 W 0.55 W is for an ENERGY STAR® certified productive ENERGY STAR® Logo are compliant EPA) ENERGY STAR® specifications for configurations, then energy efficiency day the efficiency power supply, and a Micros 3rd party option store for solar generate 230VAC, 50Hz	0.62 W 0.49 W Oct if offered within the model with the applicable U.S. computers. If a model family does at a listed is for a typically configured coft Windows® operating system. for accessories	
idle) Normal Operation (Long idle) Sleep Off Heat Dissipation* Normal Operation (Short	8.57 W 0.65 W 0.52 W NOTE: Energy efficiency data listed family. HP computers marked with Environmental Protection Agency (not offer ENERGY STAR® certified c PC featuring a hard disk drive, a hig Search keyword generator on HP's at www.hp.com/go/options	8.65 W 0.67 W 0.55 W is for an ENERGY STAR® certified produthe ENERGY STAR® Logo are compliant EPA) ENERGY STAR® specifications for configurations, then energy efficiency dath efficiency power supply, and a Micros 3rd party option store for solar generat	0.62 W 0.49 W out if offered within the model with the applicable U.S. computers. If a model family does at a listed is for a typically configured coft Windows® operating system. for accessories	
idle) Normal Operation (Long idle) Sleep Off Heat Dissipation* Normal Operation (Short idle)	8.57 W 0.65 W 0.52 W NOTE: Energy efficiency data listed family. HP computers marked with Environmental Protection Agency (not offer ENERGY STAR® certified c PC featuring a hard disk drive, a hig Search keyword generator on HP's at www.hp.com/go/options 115VAC, 60Hz 31.61 BTU/hr	8.65 W 0.67 W 0.55 W is for an ENERGY STAR® certified productive ENERGY STAR® Logo are compliant EPA) ENERGY STAR® specifications for configurations, then energy efficiency day hefficiency power supply, and a Micros 3rd party option store for solar generate 230VAC, 50Hz 31.88 BTU/hr	0.62 W 0.49 W Oct if offered within the model with the applicable U.S. computers. If a model family does ata listed is for a typically configured coft Windows® operating system. tor accessories 100VAC, 60Hz 31.07 BTU/hr	
idle) Normal Operation (Long idle) Sleep Off Heat Dissipation* Normal Operation (Short idle) Normal Operation (Long	8.57 W 0.65 W 0.52 W NOTE: Energy efficiency data listed family. HP computers marked with Environmental Protection Agency (not offer ENERGY STAR® certified c PC featuring a hard disk drive, a hig Search keyword generator on HP's at www.hp.com/go/options 115VAC, 60Hz	8.65 W 0.67 W 0.55 W is for an ENERGY STAR® certified productive ENERGY STAR® Logo are compliant EPA) ENERGY STAR® specifications for configurations, then energy efficiency day the efficiency power supply, and a Micros 3rd party option store for solar generate 230VAC, 50Hz	0.62 W 0.49 W Oct if offered within the model with the applicable U.S. computers. If a model family does at a listed is for a typically configured coft Windows® operating system. for accessories	
idle) Normal Operation (Long idle) Sleep Off Heat Dissipation* Normal Operation (Short idle)	8.57 W 0.65 W 0.52 W NOTE: Energy efficiency data listed family. HP computers marked with Environmental Protection Agency (not offer ENERGY STAR® certified c PC featuring a hard disk drive, a hig Search keyword generator on HP's at www.hp.com/go/options 115VAC, 60Hz 31.61 BTU/hr	8.65 W 0.67 W 0.55 W is for an ENERGY STAR® certified productive ENERGY STAR® Logo are compliant EPA) ENERGY STAR® specifications for configurations, then energy efficiency day hefficiency power supply, and a Micros 3rd party option store for solar generate 230VAC, 50Hz 31.88 BTU/hr	0.62 W 0.49 W Oct if offered within the model with the applicable U.S. computers. If a model family does ata listed is for a typically configured coft Windows® operating system. tor accessories 100VAC, 60Hz 31.07 BTU/hr	



Standard Features and Configurable Components (availability may vary by country)

	NOTE: Heat dis	ssipation is calculated based on the m	neasured watts, assuming tl	he service level is attained for
Declared Noise Emissions (in accordance with ISO 7779 and ISO 9296)		Sound Power (L _{WAd} , bels)		ound Pressure (L _{pAm} , decibels)
Typically Configured – Idle		3.1		18
Fixed Disk – Random writes		2.9 18		
Longevity and Upgrading	features and	can be upgraded, possibly extend /or components contained in the are available throughout the warra	product may include:	
Batteries	production.	s) in this product comply with EU	Directive 2006/66/EC	
	Batteries used in the product do not contain: Mercury greater the1ppm by weight Cadmium greater than 20ppm by weight Battery size: Not Applilcable Battery type: Not Applilcable			
Additional Information	dire This (WE This Drin This See Plas ISO1 This	 (WEEE) Directive – 2002/96/EC. This product is in compliance with California Proposition 65 (State of California; Safe Drinking Water and Toxic Enforcement Act of 1986). This product is in compliance with the IEEE 1680.1 (EPEAT) standard at the <gold> level, see www.epeat.net</gold> Plastics parts weighing over 25 grams used in the product are marked per ISO11469 and ISO1043. This product contains 32.2% post-consumer recycled plastic (by wt.) 		
Packaging Materials	External:	PAPER/Corrugated		450 g
		PAPER/Molded Pulp		74 g
	Internal:	PLASTIC/Polyethylene low den	•	5 g
		packaging material contains at lea Ited paper packaging materials co		
Material Usage	This product to the HP Ger http://www.l	does not contain any of the followneral Specification for the Environ hp.com/hpinfo/globalcitizenship/estos tain Azo Colorants tain Brominated Flame Retardants mium prinated Hydrocarbons prinated Paraffins maldehyde ogenated Diphenyl Methanes	wing substances in excess iment at environment/pdf/gse.pd	s of regulatory limits (refer f):



Standard Features and Configurable Components (availability may vary by country)

	a Load carbonator and culfator
	Lead carbonates and sulfates
	Lead and Lead compounds
	Mercuric Oxide Batteries
	Nickel – finishes must not be used on the external surface designed to be frequently
	handled or carried by the user.
	Ozone Depleting Substances Ozone Depleting Substances
	Polybrominated Biphenyls (PBBs)
	Polybrominated Biphenyl Ethers (PBBEs)
	Polybrominated Biphenyl Oxides (PBBOs)
	Polychlorinated Biphenyl (PCB)
	Polychlorinated Terphenyls (PCT)
	Polyvinyl Chloride (PVC) — except for wires and cables, and certain retail packaging has
	been voluntarily removed from most applications.
	Radioactive Substances
	Tributyl Tin (TBT), Triphenyl Tin (TPT), Tributyl Tin 0xide (TBT0)
Packaging Usage	HP follows these guidelines to decrease the environmental impact of product packaging:
	 Eliminate the use of heavy metals such as lead, chromium, mercury and cadmium in
	packaging materials.
	 Eliminate the use of ozone-depleting substances (ODS) in packaging materials.
	Design packaging materials for ease of disassembly.
	Maximize the use of post-consumer recycled content materials in packaging materials.
	Use readily recyclable packaging materials such as paper and corrugated materials.
	Reduce size and weight of packages to improve transportation fuel efficiency.
	Plastic packaging materials are marked according to ISO 11469 and DIN 6120 standards.
End-of-life Management	HP Inc. offers end-of-life HP product return and recycling programs in many geographic areas. To
and Recycling	recycle your product, please go to: http://www.hp.com/go/reuse-recycle or contact your nearest
and Recycling	HP sales office. Products returned to HP will be recycled, recovered or disposed of in a responsible
	manner.
	The EU WEEE directive (2002/95/EC) requires manufacturers to provide treatment information for
	each product type for use by treatment facilities. This information (product disassembly
	instructions) is posted on the Hewlett Packard web site at: http://www.hp.com/go/recyclers.
	These instructions may be used by recyclers and other WEEE treatment facilities as well as HP OEM
	customers who integrate and re-sell HP equipment.
HP Inc.	For more information about HP's commitment to the environment:
Corporate	
Environmental	Global Citizenship Report
Information	http://www.hp.com/hpinfo/globalcitizenship/gcreport/index.html
	Eco-label certifications
	http://www8.hp.com/us/en/hp-information/environment/ecolabels.html
	ISO 14001 certificates:
	http://h20195.www2.hp.com/V2/GetDocument.aspx?docname=c04755842
	and http://www.hp.com/hpinfo/globalcitizonchip/onvironment/pdf/cort.pdf
	http://www.hp.com/hpinfo/globalcitizenship/environment/pdf/cert.pdf

Standard Features and Configurable Components (availability may vary by country)

HP ProDesk 405 G6 Small Form Factor PC

Eco-Label Certifications & declarations	This product has received or is in the process of being certified to the following approvals and may be labeled with one or more of these marks: • IT ECO declaration • US ENERGY STAR® • EPEAT® Gold registered in the United States. See http://www.epeat.net for registration status in				
	your country. • TCO Certified 8.0				
System Configuration		The configuration used for the Energy Consumption and Declared Noise Emissions data for the Desktop model is based on a Typically Configured Desktop.			
Energy Consumption (in accordance with US ENERGY STAR® test method)	115VAC, 60Hz	230VAC,	50Hz	100VAC, 60Hz	
Normal Operation (Short idle)	12.6 W	12.2 \	N	12.7 W	
Normal Operation (Long idle)	12.3 W	12 W	1	12.4 W	
Sleep	0.8 W	0.8 W	I	0.8 W	
Off	0.7 W	0.7 W	I	0.7 W	
	HP computers marked with the ENERGY Protection Agency (EPA) ENERGY STAR® STAR® certified configurations, then ene disk drive, a high efficiency power suppl	specifications for co ergy efficiency data l	mputers. If a modisted is for a typical	el family does not offer ENERGY ally configured PC featuring a hard	
Heat Dissipation*	115VAC, 60Hz	230VAC,	50Hz	100VAC, 60Hz	
Normal Operation (Short idle)	42.81 BTU/hr	41.7 BTU/hr		43.27BTU/hr	
Normal Operation (Long idle)	41.78 BTU/hr	41 BTU		42.4 BTU/hr	
Sleep	2.7 BTU/hr	2.7 BTU		2.7 BTU/hr	
Off	2.4 BTU/hr	2.4 BTU	/hr	2.4 BTU/hr	
	NOTE: Heat dissipation is calculated bas hour.	ed on the measured	watts, assuming t	the service level is attained for one	
Declared Noise					
Emissions (in accordance with ISO 7779 and ISO 9296)	Sound Power (L _{WAd} , bels) Sound Pressure (L _{pAm} , decibels)				
Typically Configured — Idle	3.2 24		24		
Fixed Disk – Random writes	3.3 25				
Longevity and Upgrading	This product can be upgraded, possifeatures and/or components contain 3 USB ports 1 PC card slot (type I/II) 1 ExpressCard/54 slot 1 IEEE 1394 Port 2 SODIMM memory slots Optional expansion base docking s 1 multi-bay II storage port Interchangeable HDD	ned in the product		eral years. Upgradeable	

Standard Features and Configurable Components (availability may vary by country)

	Spare parts a production.	re available throughout the warranty period and or fo	or up to "5" years after the end of
Batteries		s) in this product comply with EU Directive 2006/66/E d in the product do not contain:	С
		ter the 1 ppm by weight	
		eater than 20ppm by weight	
	- Caaimain gre	ater than 20ppin by weight	
	Battery size:	Not Applilcable	
	_	Not Applilcable	
Additional Information		is in compliance with the Restrictions of Hazardous Su	ubstances (RoHS) directive -
	2011/65/EC.		
		duct is designed to comply with the Waste Electrical a	and Electronic Equipment (WEEE)
	Directive – 20		
	This produce	t is in compliance with California Proposition 65 (State	e of California; Safe Drinking Water
	and Toxic En	forcement Act of 1986).	
	 This produce 	t is in compliance with the IEEE 1680.1 (EPEAT) stand	ard at the <gold> level, see</gold>
	www.epeat.r		
		ts weighing over 25 grams used in the product are ma	
	•	t contains 42.2% post-consumer recycled plastic (by	
	This product	t is 94.0% recycle-able when properly disposed of at	end of life.
Packaging Materials	External:	PAPER/Paper	1019 g
(vary by country)	Internal:	PAPER/Molded Pulp	414 g
		PLASTIC/Polyethylene low density - LDPE	29 q
	This product does not contain any of the following substances in excess of regulatory limits (refer to the HP General Specification for the Environment at http://www.hp.com/hpinfo/globalcitizenship/environment/pdf/gse.pdf): • Asbestos • Certain Azo Colorants • Certain Brominated Flame Retardants – may not be used as flame retardants in plastics • Cadmium • Chlorinated Hydrocarbons • Chlorinated Paraffins • Formaldehyde • Halogenated Diphenyl Methanes • Lead carbonates and sulfates • Lead and Lead compounds • Mercuric Oxide Batteries • Nickel – finishes must not be used on the external surface designed to be frequently handled or carried by the user. • Ozone Depleting Substances • Polybrominated Biphenyls (PBBs) • Polybrominated Biphenyl Ethers (PBBEs) • Polybrominated Biphenyl Oxides (PBBOs) • Polychlorinated Biphenyl (PCB) • Polychlorinated Terphenyls (PCT) • Polyvinyl Chloride (PVC) – except for wires and cables, and certain retail packaging has been voluntarily removed from most applications. • Radioactive Substances		
	voluntarily re • Radioactive	emoved from most applications.	

Standard Features and Configurable Components (availability may vary by country)

Packaging Usage	HP follows these guidelines to decrease the environmental impact of product packaging:
	Eliminate the use of heavy metals such as lead, chromium, mercury and cadmium in packaging
	materials.
	Eliminate the use of ozone-depleting substances (ODS) in packaging materials.
	Design packaging materials for ease of disassembly.
	Maximize the use of post-consumer recycled content materials in packaging materials.
	Use readily recyclable packaging materials such as paper and corrugated materials.
	Reduce size and weight of packages to improve transportation fuel efficiency.
	Plastic packaging materials are marked according to ISO 11469 and DIN 6120 standards.
End-of-life Management	HP Inc. offers end-of-life HP product return and recycling programs in many geographic areas. To
and Recycling	recycle your product, please go to: http://www.hp.com/go/reuse-recycle or contact your nearest HP
	sales office. Products returned to HP will be recycled, recovered or disposed of in a responsible
	manner.
	The EU WEEE directive (2002/95/EC) requires manufacturers to provide treatment information for
	each product type for use by treatment facilities. This information (product disassembly
	instructions) is posted on the Hewlett Packard web site at: http://www.hp.com/go/recyclers. These
	instructions may be used by recyclers and other WEEE treatment facilities as well as HP OEM
	customers who integrate and re-sell HP equipment.
	Global Citizenship Report
	http://www.hp.com/hpinfo/globalcitizenship/gcreport/index.html
	Eco-label certifications
	http://www8.hp.com/us/en/hp-information/environment/ecolabels.html
	http://www.hp.com/hpinfo/globalcitizenship/environment/pdf/PC_GBU_Product_Design_ISO_14K_
	Certificate.pdf
	and
	http://www.hp.com/hpinfo/globalcitizenship/environment/pdf/cert.pdf
1	Tittp://www.np.com/npinto/globalcitizensinp/environment/par/cert.par

Standard Features and Configurable Components (availability may vary by country)

SERVICE AND SUPPORT

On-site Warranty¹: Three-year (3-3-3) or one-year (1-1-1) limited warranty delivers three years or one year of on-site, next business day² service for parts and labor and includes free support 24 x 7³. Three-year onsite and labor are not available in all countries. Service offers terms up to 5 years by choosing an optional HP Care Pack. To choose the right level of service for your HP product, visit HP Care Pack Central: http://www.hp.com/go/cpc.⁴

- 1. Terms and conditions may vary by country. Certain restrictions and exclusions apply. Other warranty variations may be offered in your region.
- 2. On-site service may be provided pursuant to a service contract between HP and an authorized HP third-party provider, and is not available in certain countries. Global service response times are based on commercially reasonable best effort and may vary by country.
- 3. Technical telephone support applies only to HP-configured and third-party HP qualified hardware and software. Toll-free calling and 24×7 support may not be available in some countries.
- 4. Service levels and response times for HP Care Packs may vary depending on your geographic location. Service starts on date of hardware purchase. Restrictions and limitations apply. For details, visit www.hp.com/go/cpc. HP services are governed by the applicable HP terms and conditions of service provided or indicated to Customer at the time of purchase. Customer may have additional statutory rights according to applicable local laws, and such rights are not in any way affected by the HP terms and conditions of service or the HP Limited Warranty provided with your HP Product.



Technical Specifications – Graphics

GRAPHICS

AMD Radeon™ Vega Graphics (integrated)

Graphics Controller Integrated

DisplayPort™ Multimode capable; supports HDCP, Display Port Audio (2 streams), HBR2 link rates and Multi-

Stream Technology for a maximum of 3 displays connected to any output controlled by AMD®

Graphics

HDMI Supports HDMI 2.0a features

Supports HDCP 2.3

Supports audio over HDMI

VGA VGA output

USB Type-C® DP Alt Mode DisplayPort™ over the USB Type-C® module

Memory The actual amount of maximum graphics memory can be >4GB. System memory is allocated for

graphics as needed, to provide an optimal balance between graphics and system memory use.

Maximum Color Depth up to 10 bits/color

Graphics/Video API Support VP9 10b Dec HW

HDR Rec. 2020 DX12

 Max. Resolution (VGA)
 2048 x 1536@60Hz

 Max. Resolution (HDMI)
 4096 x 2160@60Hz

 Max. Resolution (DP)
 4096 x 2160@60Hz

AMD® Radeon™ RX 550X 4 GB FH 2DP+HDMI

Engine Clock 1183MHz
Memory Clock 6 Gbps

Memory Size (width) 4 GB (128-bit)

Memory Type GDDR5

 Max. Resolution (HDMI)
 4096x2160 @ 60Hz

 Max. Resolution (DP)
 5120x2880 @ 60Hz

Multi Display Support 2 displays

HDCP Compliance Yes **Rear I/O connectors (bracket)** HDMI, DP

Cooling (active/passive) Active fan-sink (Active cooling with dynamic speed)

Total power consumption (W) <50W

PCB form-factor with bracket LP (low profile) PCB with FH/LP bracket

AMD® Radeon™ R7 430 2GB VGA+DP 64bit Graphics Card

Engine Clock 780 MHz

Memory Clock 1100 MHz

Memory Size (width) 2 GB (64-bit)

Memory Type 256M x 32 GDDR5

Max. Resolution (HDMI) 2048x1536

Max. Resolution (DP) 4096x2160@60Hz

Multi Display Support 2 displays



Technical Specifications – Graphics

HDCP Compliance Yes **Rear I/O connectors (bracket)** VGA+DP

Cooling (active/passive) Active fan-sink (Active cooling with dynamic speed)

Total power consumption (W) <50W

PCB form-factor with bracket LP PCB with FH/LP bracket

AMD® Radeon™ R7 430 2GB GDDR5 2DP 64 bit Graphics Card

 Engine Clock
 780 MHz

 Memory Clock
 1100 MHz

 Memory Size (width)
 2 GB (64-bit)

 Memory Type
 256M x 32 GDDR5

 Max. Resolution (DP)
 4096x2160@60Hz

Multi Display Support 2 displays

HDCP Compliance yes **Rear I/O connectors (bracket)** DPx2

Cooling (active/passive) Active fan-sink (Active cooling with dynamic speed)

Total power consumption (W) <50W

PCB form-factor with bracket LP PCB with FH/LP bracket



Technical Specifications – Storage

STORAGE

500GB 7200RPM 3.5in SATA HDD

Capacity500GBRotational Speed7,200 rpmInterfaceSATA 6.0 Gb/s

Buffer Size 32MB

 Logical Blocks
 976,773,168

 Seek Time
 11 ms (Average)

 Height
 1in/2.54cm

Width Media diameter: 3.5 in/8.89 cm

Physical size: 4 in/10.2 cm

Operating Temperature 41° to 131° F (5° to 55° C)

NOTE: For hard drives and solid state drives, GB = 1 billion bytes. TB = 1 trillion bytes. Actual formatted capacity is less. Up to 36 GB (for Windows 10) of system disk is reserved for the system recovery software.

1TB 7200RPM 3.5in SATA HDD

Capacity 1TB

Rotational Speed 7,200 rpm **Interface** SATA 6 Gb/s **Buffer Size** 64MB

Logical Blocks1,953,525,168Seek Time11 ms (Average)Height1in/2.54cm

Width (nominal) Media diameter: 3.5 in/8.89 cm

Physical size: 4 in/10.2 cm

Operating Temperature 41° to 131° F (5° to 55° C)

NOTE: For hard drives and solid state drives, GB = 1 billion bytes. TB = 1 trillion bytes. Actual formatted capacity is less. Up to 36 GB (for Windows 10) of system disk is reserved for the system recovery software.

2TB 7200RPM 3.5in SATA HDD

Capacity 2TB

Rotational Speed 7,200 rpm **Interface** SATA 6 Gb/s **Buffer Size** 64MB

 Logical Blocks
 3,907,029,168

 Seek Time
 11 ms (Average)

 Height
 1.028in/26.11mm

Width (nominal) Media diameter: 3.5 in/8.89 cm

Physical size: 4 in/10.2 cm

Operating Temperature 41° to 131° F (5° to 55° C)



Technical Specifications – Storage

500GB 7200RPM 2.5in SATA HDD

Capacity 500GB **Rotational Speed** 7,200 rpm Interface SATA 6 Gb/s **Buffer Size** Up to 128MB **Logical Blocks** 976,773,168 **Seek Time** 12 ms (Average) Heiaht 0.283in/7.2mm (Max) Width (nominal) 2.75in/70mm (nominal) **Operating Temperature** 41° to 131° F (5° to 55° C)

NOTE: For hard drives and solid state drives, GB = 1 billion bytes. TB = 1 trillion bytes. Actual formatted capacity is less. Up to 36 GB (for Windows 10) of system disk is reserved for the system recovery software.

1TB 7200RPM 2.5in SATA HDD

Capacity 1TB

Rotational Speed 7,200 rpm Interface SATA 6 Gb/s **Buffer Size** Up to 128MB **Logical Blocks** 1,953,525,168 **Seek Time** 12 ms (Average) Height 0.283in/7.2 mm (Max) Width (nominal) 2.75in/70mm (nominal) **Operating Temperature** 41° to 131° F (5° to 55° C)

NOTE: For hard drives and solid state drives, GB = 1 billion bytes. TB = 1 trillion bytes. Actual formatted capacity is less. Up to 36 GB (for Windows 10) of system disk is reserved for the system recovery software.

1TB 5400RPM 2.5in SATA HDD

Capacity 1TB

Rotational Speed 5,400 rpm
Interface SATA 6 Gb/s
Buffer Size Up to 128MB
Logical Blocks 1,953,525,168
Seek Time 12ms (Average)

 Height
 0.283in/7.2mm (Max.)

 Width (nominal)
 2.75in/70mm (nominal)

 Operating Temperature
 41° to 131° F (5° to 55° C)



Technical Specifications – Storage

2TB 5400RPM 2.5in SATA HDD

Capacity 2TB

Rotational Speed5,400 rpmInterfaceSATA 6 Gb/sBuffer Size128MB

 Logical Blocks
 3,907,050,336

 Seek Time
 12 ms (Average)

 Height
 0.374in/9.5mm (Max.)

 Width (nominal)
 2.75in/70mm (nominal)

 Operating Temperature
 41° to 131° F (5° to 55° C)

NOTE: For hard drives and solid state drives, GB = 1 billion bytes. TB = 1 trillion bytes. Actual formatted capacity is less. Up to 36 GB (for Windows 10) of system disk is reserved for the system recovery software.

500GB 7200RPM 2.5in Self Encrypted OPAL2 SATA HDD

Capacity 500GB

Architecture Self-Encrypting (SED) Solid State Drive with SATA interface

Interface SATA 6 Gb/s

Buffer Size 128MB

Logical Blocks 976,773,168

Seek Time 12 ms (Average)

Height 0.283in/7.2mm (Max.)

Width 2.75in/70mm (nominal)

Operating Temperature 41° to 131° F (5° to 55° C)

NOTE: For hard drives and solid state drives, GB = 1 billion bytes. TB = 1 trillion bytes. Actual formatted capacity is less. Up to 36 GB (for Windows 10) of system disk is reserved for the system recovery software.

500GB 7200RPM 2.5in Self Encrypted Federal Information Processing Standard SATA HDD

Capacity 500GB

Operating Temperature

Architecture Self-Encrypting (SED) Solid State Drive with SATA interface

41° to 131° F (5° to 55° C)

InterfaceSATA 6 Gb/sBuffer Size128MBLogical Blocks976,773,168Seek Time12 ms (Average)Height0.283in/7.2mm (Max.)Width2.75in/70mm (nominal)



Technical Specifications – Storage

256GB M.2 2280 PCIe NVMe SSD

Drive Weight < 10q Capacity 256GB Height 2.38mm Length 80mm Width 22_{mm} Interface PCIE Gen3 **Maximum Sequential Read** Up to 1600MB/s **Maximum Sequential Write** Up to 780MB/s

Operating Temperature 0° to 70°C (32° to 158°F) [ambient temp]

500.118.192

Features APST; ASPM L1.2; NVME spec 1.2

NOTE: For hard drives and solid state drives, GB = 1 billion bytes. TB = 1 trillion bytes. Actual formatted capacity is less. Up to 36 GB (for Windows 10) of system disk is reserved for the system recovery software.

512GB M.2 2280 PCIe NVMe SSD

Logical Blocks

Drive Weight < 10a Capacity 512GB Height 2.38mm Length 80mm Width 22_{mm} Interface PCIE Gen3 **Maximum Sequential Read** Up to 1600MB/s **Maximum Sequential Write** Up to 860MB/s **Logical Blocks** 1,000,215,216

Operating Temperature 0° to 70°C (32° to 158°F) [ambient temp]

Features APST; ASPM L1.2; NVME spec 1.2

NOTE: For hard drives and solid state drives, GB = 1 billion bytes. TB = 1 trillion bytes. Actual formatted capacity is less. Up to 36 GB (for Windows 10) of system disk is reserved for the system recovery software.

128GB M.2 2280 PCIe NVMe Three Layer Cell SSD

Drive Weight < 10q Capacity 128GB Height 2.38mm Length 80mm Width 22_{mm} PCIE Gen3 Interface **Maximum Sequential Read** Up to 2800MB/s **Maximum Sequential Write** Up to 600MB/s **Logical Blocks** 250.069.680

Operating Temperature 0° to 70°C (32° to 158°F) [ambient temp]

Features APST: ASPM L1.2: NVME spec 1.2



Technical Specifications – Storage

256GB M.2 2280 PCIe NVMe Three Layer Cell SSD

Drive Weight < 10a Capacity 256GB Height 2.38mm Length 80mm Width 22_{mm} Interface PCIE Gen3 **Maximum Sequential Read** Up to 2700MB/s **Maximum Sequential Write** Up to 1000MB/s **Logical Blocks** 500,118,192

Operating Temperature 0° to 70°C (32° to 158°F) [ambient temp]

Features APST; ASPM L1.2; NVME spec 1.2

NOTE: For hard drives and solid state drives, GB = 1 billion bytes. TB = 1 trillion bytes. Actual formatted capacity is less. Up to 36 GB (for Windows 10) of system disk is reserved for the system recovery software.

512GB M.2 2280 PCIe NVMe Three Layer Cell SSD

Drive Weight < 10q Capacity 512GB Height 2.38mm Length 80mm Width 22mm Interface PCIE Gen3 **Maximum Sequential Read** Up to 2900MB/s **Maximum Sequential Write** Up to 1100MB/s **Logical Blocks** 1,000,215,216

Operating Temperature 0° to 70°C (32° to 158°F) [ambient temp]

Features APST; ASPM L1.2; NVME spec 1.2

NOTE: For hard drives and solid state drives, GB = 1 billion bytes. TB = 1 trillion bytes. Actual formatted capacity is less. Up to 36 GB (for Windows 10) of system disk is reserved for the system recovery software.

1TB M.2 2280 PCIe NVMe Three Layer Cell SSD

Drive Weight < 10a Capacity 1TB Height 2.38mm 80mm Length Width 22mm Interface PCIE Gen3 **Maximum Sequential Read** Up to 3480MB/s **Maximum Sequential Write** Up to 3037MB/s **Logical Blocks** 2,000,409,264

Operating Temperature 0° to 70°C (32° to 158°F) [ambient temp]

Features TRIM; ASPM L1.2



Technical Specifications – Storage

NOTE: For hard drives and solid state drives, GB = 1 billion bytes. TB = 1 trillion bytes. Actual formatted capacity is less. Up to 36 GB (for Windows 10) of system disk is reserved for the system recovery software.

2TB M.2 2280 PCIe NVMe Three Layer Cell SSD

Drive Weight < 10q Capacity 2TB Height 2.38mm 80mm Length Width 22mm Interface PCIE Gen3 **Maximum Sequential Read** Up to 3500MB/s **Maximum Sequential Write** Up to 3000MB/s **Logical Blocks** 3,907,029,168

Operating Temperature 0° to 70°C (32° to 158°F) [ambient temp]

Features TRIM; ASPM L1.2

NOTE: For hard drives and solid state drives, GB = 1 billion bytes. TB = 1 trillion bytes. Actual formatted capacity is less. Up to 36 GB (for Windows 10) of system disk is reserved for the system recovery software.

256GB M.2 2280 PCIe NVMe Self Encrypted OPAL2 Three Layer Cell SSD

Drive Weight < 10q Capacity 256GB Height 2.38mm Length 80mm Width 22_{mm} Interface PCIE Gen3 **Maximum Sequential Read** Up to 2700MB/s **Maximum Sequential Write** Up to 1000MB/s **Logical Blocks** 500,118,192

Operating Temperature 0° to 70°C (32° to 158°F) [ambient temp]

Features APST; ASPM L1.2; NVME spec 1.2; TCG-OPAL2 security

NOTE: For hard drives and solid state drives, GB = 1 billion bytes. TB = 1 trillion bytes. Actual formatted capacity is less. Up to 36 GB (for Windows 10) of system disk is reserved for the system recovery software.

512GB M.2 2280 PCIe NVMe Self Encrypted OPAL2 Three Layer Cell SSD

Drive Weight < 10g Capacity 512GB Height 2.38mm Length 80mm Width 22mm Interface PCIE Gen3 **Maximum Sequential Read** Up to 2900MB/s **Maximum Sequential Write** Up to 1100MB/s **Logical Blocks** 1,000,215,216

Operating Temperature 0° to 70°C (32° to 158°F) [ambient temp]



Technical Specifications – Storage

Features APST; ASPM L1.2; NVME spec 1.2; TCG-OPAL2 security

NOTE: For hard drives and solid state drives, GB = 1 billion bytes. TB = 1 trillion bytes. Actual formatted capacity is less. Up to 36 GB (for Windows 10) of system disk is reserved for the system recovery software.

HP 9.5mm Slim DVD-ROM Drive

Height 9.5 mm height

Orientation Either horizontal or vertical

Interface type SATA/ATAPI

Dimensions (W x H x D) 5.04 x 0.37 x 5.0 in (128 x 9.5 x 127 mm) without bezel

Weight (max) Up to 0.31 lb (140g) without bezel

Read Speeds DVD+R/-R/+RW/

-RW/+R DL /-R DL Up to 8X DVD-ROM Up to 8X CD-ROM, CD-R Up to 24X

CD-RW Up to 24X

Access time

(typical reads, including Random: DVD-ROM: 170 ms (typical), CD-ROM: 170 ms (typical)

settling) Full stroke: DVD-ROM: 320 ms (typical), CD-ROM: 320 ms (typical)

Source Slimline SATA DC power receptacle
DC Power Requirement 5 VDC ± 5%-100 mV ripple p-p

Power DC Current 5 VDC (< 1000 mA typical, 1600 mA maximum)

Temperature 41° to 122° F (5° to 50° C)

Environmental conditions Relative Humidity 10% to 80%

(operating - non-condensing) Maximum Wet Bulb Temperature 84° F (29° C)

Technical Specifications – Storage

HP 9.5mm Slim DVD Writer Drive

Height 9.5 mm height

Orientation Either horizontal or vertical

Interface type SATA/ATAPI

Disc recording capacity Up to 8.5 GB DL or 4.7 GB standard

Dimensions (W x H x D) 5.04 x 0.37 x 5.0 in (128 x 9.5 x 127 mm) without bezel

Weight (max) 0.31 lb (140 g)

Write Speeds DVD-R DL - Up to 6X DVD+R - Up to 8X

DVD+RW - Up to 8X DVD+R DL - Up to 6X DVD-R - Up to 8X DVD-RW - Up to 6X CD-R - Up to 24X CD-RW - Up to 10X

Read Speeds DVD-RW, DVD+RW - Up to 8X

DVD-R DL, DVD+R DL - Up to 8X DVD+R, DVD-R - Up to 8X

DVD-ROM DL, DVD-ROM - Up to 8X

CD-ROM, CD-R - Up to 24X

CD-RW - Up to 24X

Access time

(typical reads, including

settling)

Stop Time 6 seconds (typical)

Source Slimline SATA DC power receptacle

DC Power Requirement 5 VDC ± 5%-100 mV ripple p-p

Random DVD-ROM: 170 ms (typical), CD-ROM: 170 ms (typical)

Full Stroke DVD-ROM: 320 ms (typical), CD-ROM: 320 ms (typical)

Power DC Current 5 VDC (< 1000 mA typical, 1600 mA maximum)

Temperature 41° to 122° F (5° to 50° C)

Environmental conditions Relative Humidity 10% to 80%

(operating - non-condensing) Maximum Wet Bulb Temperature 84° F (29° C)

HP 9.5mm Slim Blu-Ray Writer Drive

Height 9.5 mm height

Orientation Either horizontal or vertical

Interface type SATA/ATAPI

Disc recording capacityUp to 128 GB QL, 100 GB TL, 50 GB DL or 25 GB standard SL **Dimensions (W x H x D)**5.04 x 0.37 x 5.0 in (128 x 9.5 x 127 mm) without bezel

Weight (max) 0.29 lb (132 g)
Write Speeds BD-R SL/DL Up to 6X

BD-R TL/QL Up to 4X BD-RE Up to 2X DVD-R Up to 8X DVD-R DL - Up to 6X DVD-RW Up to 6X DVD+R Up to 8X DVD+R DL - Up to 6X DVD+RW Up to 8X DVD+RW Up to 8X DVD-RAM Up to 5X CD-R Up to 24X

Technical Specifications – Storage

CD-RW Up to 10X

Read Speeds

BD-ROM Up to 6X

BD-R Up to 6X
BD-RE SL/DL Up to 6X
BD-RE TL Up to 4X
DVD-ROM Up to 8X
DVD-R SL/DL Up to 8X
DVD-R Up to 8X
DVD-RW Up to 8X
DVD-RW Up to 8X
DVD+R SL/DL Up to 8X
DVD+R SL/DL Up to 8X
DVD+R Up to 8X
DVD+R Up to 8X

BDMV (AACS Compliant Disc) Up to 6x/2x (Read/Play) DVD-RAM Up to 5x

DVD-Video (CSS Compliant Disc) Up to 8x/4x (Read/Play)

CD-R/RW/ROM Up to 24x CD-DA (DAE) Up to 24X/10X (Read/Play)

Random BD-ROM: 205 ms (typical), DVD-ROM: 185 ms (typical),

Access time CD-ROM: 165 ms (typical)

(typical reads, including Full Stroke BD-ROM: 350 ms (ty

settling)

Full Stroke BD-ROM: 350 ms (typical), DVD-ROM: 345 ms (typical),

CD-ROM: 340 ms (typical)

Source Slimline SATA DC power receptacle
DC Power Requirement 5 VDC ± 5%-100 mV ripple p-p

Power DC Current 5 VDC -1200 mA typical, 2000 mA maximum

Temperature 41° to 122° F (5° to 50° C)

Environmental conditions Relative Humidity 10% to 80%

(operating - non-condensing) Maximum Wet Bulb Temperature 84° F (29° C)





Technical Specifications – Networking

NETWORKING AND COMMUNICATIONS

Realtek RTK8111FP 10/100/	1000 Integrated NIC
Connector	RJ-45
System Interface	PCIe + SMBus
Data rates supported	10 Mbit/s operation (10BASE-T; IEEE 802.3i; IEEE 802.3 clauses 13-14)
	100 Mbit/s operation (100BASE-TX; IEEE 802.3u; IEEE 802.3 clauses 21-30)
	1000 Mbit/s operation (1000BASE-T; IEEE 802.3ab; IEEE 8023 clauses 40)
	Auto-Negotiation (Automatic Speed Selection)
	Full Duplex Operation at all Speeds, Half Duplex operation at 10 and 100 Mbit/s
IEEE Compliance	IEEE 802.1p QoS (Quality of Service) Support
	IEEE 802.1q VLAN support
	IEEE 802.3x Flow Control (IEEE 802.3 clauses 31-32; configurable)
	IEEE 802.3az EEE (Energy Efficient Ethernet)
Performance	TCP/IP/UDP Checksum Offload (configurable)
	Protocol Offload (ARP & NS)
	Large send offload and Giant send offload
	Receiving Side Scaling
	Jumbo Frame 9K
Power consumption	Cable Disconnetion: 25mW
	100Mbps Full Run: 450mW
	1000bp Full Run: 1000mW
	WoL Enable(S3/S4/S5): 50mW
	WoL Disable(S3/S4/S5): 25mW
Power	ACPI compliant – multiple power modes
Management	Situation-sensitive features reduce power consumption
	Advanced link down power saving for reducing link down power consumption
Management Interface	Auto MDI/MDIX Crossover cable detection
IT Manageability	Wake-on-LAN from standby and hibernation (Magic Packet and Microsoft Wake-Up Frame);
	Wake-on-LAN from off (Magic Packet only)
	PXE 2.1 Remote Boot
	Statistics Gathering (SNMP MIB II, Ethernet-like MIB, Ethernet MIB (802.3x, clause 30)
	Comprehensive diagnostic and configuration software suite
	Virtual Cable Doctor for Ethernet cable status
Security & Manageability	Support DASH 1.2 compliant

Intel® Ethernet Controller I2	10-AT Add-On Card
Connector	RJ-45
System Interface	PCI + SMBus
Data rates supported	10 Mbit/s operation (10BASE-T; IEEE 802.3i; IEEE 802.3 clauses 13-14)
	100 Mbit/s operation (100BASE-TX; IEEE 802.3u; IEEE 802.3 clauses 21-30)
	1000 Mbit/s operation (1000BASE-T; IEEE 802.3ab; IEEE 8023 clauses 40)
	Auto-Negotiation (Automatic Speed Selection)
	Full Duplex Operation at all Speeds, Half Duplex operation at 10 and 100 Mbit/s
IEEE Compliance	IEEE 802.1p QoS (Quality of Service) Support
	IEEE 802.1q VLAN support
	IEEE 802.3x Flow Control (IEEE 802.3 clauses 31-32; configurable)
	IEEE 802.3az EEE (Energy Efficient Ethernet)
Performance	TCP/IP/UDP Checksum Offload (configurable)
	Protocol Offload (ARP & NS)
	Large send offload and Giant send offload
	Receiving Side Scaling
	Jumbo Frame 9K



Technical Specifications – Networking

Power consumption	Cable Disconnection: 25mW			
	100Mbps Full Run: 450mW			
	1000bp Full Run: 1000mW			
	WoL Enable(S3/S4/S5): 50mW			
	WoL Disable(S3/S4/S5): 25mW			
Power	ACPI compliant – multiple power modes			
Management	Situation-sensitive features reduce power consumption			
	Advanced link down power saving for reducing link down power consumption			
Management Interface	Auto MDI/MDIX Crossover cable detection			
IT Manageability	Wake-on-LAN from standby and hibernation (Magic Packet and Microsoft Wake-Up Frame);			
	Wake-on-LAN from off (Magic Packet only)			
	PXE 2.1 Remote Boot			
	Statistics Gathering (SNMP MIB II, Ethernet-like MIB, Ethernet MIB (802.3x, clause 30))			
	Comprehensive diagnostic and configuration software suite			
	Virtual Cable Doctor for Ethernet cable status			

Realtek RTL8852AE 802.11ax 2x2 Wi-Fi® + BT5.2 (802.11ax 2x2, supporting gigabit data rate)

NOTE: Wi-Fi 5 or 6 is designed to support gigabit data rate when transferring files between two devices connected to the same router. Requires a wireless router, sold separately, that supports 80MHz and higher channels.

Wireless LAN Standards	IEEE 802.11a		
Wiletess LAN Standards	IEEE 802.11b		
	IEEE 802.11g		
	IEEE 802.11n		
	IEEE 802.11ac		
	IEEE 802.11ac		
	IEEE 802.11d		
	IEEE 802.11e		
	IEEE 802.11h		
	IEEE 802.11i		
	IEEE 802.11k		
	IEEE 802.11r		
	IEEE 802.11v		
Interoperability	Wi-Fi CERTIFIED™ modules		
Frequency Band	802.11b/g/n/ax		
	• 2.402 – 2.482 GHz		
	802.11a/n/ac/ax		
	• 4.9 – 4.95 GHz (Japan)		
	• 5.15 – 5.25 GHz		
	• 5.25 – 5.35 GHz		
	• 5.47 – 5.725 GHz		
	• 5.825 – 5.850 GHz		
Data Rates	• 802.11b: 1, 2, 5.5, 11 Mbps		
	• 802.11g: 6, 9, 12, 18, 24, 36, 48, 54 Mbps		
	• 802.11a: 6, 9, 12, 18, 24, 36, 48, 54 Mbps		
	• 802.11n: MCS 0 ~ MCS 15, (20MHz, and 40MHz)		
	• 802.11ac: MCS0 ~ MCS9, (1SS, and 2SS) (20MHz, 40MHz & 80MHz)		
	• 802.11ax: MCS0 ~ MCS11, (1SS and 2SS) (20MHz, 40MHz, ,80MHz)		
Modulation	Direct Sequence Spread Spectrum		
	BPSK, QPSK, CCK, 16-QAM, 64-QAM, 256-QAM, 1024QAM		



Security ³	• IEEE and Wi-Fi CERTIFIED™ 64 / 128 bit WEP encryption for a/b/g mode only		
•	AES-CCMP: 128 bit in hardware		
	• 802.1x authentication		
	• WPA, WPA2: 802.1x. WPA-PSK, WPA2-PSK, TKIP, and AES.		
	WPA2 certification WPA3 certification		
	• IEEE 802.11i		
	• WAPI		
Network Architecture	Ad-hoc (Peer to Peer)		
Models	Infrastructure (Access Point Required)		
Roaming	IEEE 802.11 compliant roaming between access points		
Output Power ²	• 802.11b: +18.5dBm minimum		
-	• 802.11g: +17.5dBm minimum		
	• 802.11a: +18.5dBm minimum		
	• 802.11n HT20(2.4GHz): +15.5dBm minimum		
	• 802.11n HT40(2.4GHz): +14.5dBm minimum		
	• 802.11n HT20(5GHz): +15.5dBm minimum		
	• 802.11n HT40(5GHz): +14.5dBm minimum		
	• 802.11ac VHT80(5GHz): +11.5dBm minimum		
	• 802.11ax HT40(2.4GHz): +10dBm minimum		
	• 802.11ax VHT160(5GHz): +10dBm minimum		
Power Consumption	Transmit mode: 2.5 W		
-	• Receive mode: 2 W		
	• Idle mode: (PSP) 180 mW (WLAN Associated)		
	• Idle mode: 50 mW (WLAN unassociated)		
	Connected Standby/Modern Standby: 10mW		
	• Radio disabled: 8 mW		
Power Management	ACPI and PCI Express compliant power management		
	802.11 compliant power saving mode		
Receiver Sensitivity ³	802.11b, 1Mbps: -93.5dBm maximum		
,	802.11b, 11Mbps: -84dBm maximum		
	802.11a/g, 6Mbps: -86dBm maximum		
	802.11a/g, 54Mbps: -72dBm maximum		
	802.11n, MCS07: -67dBm maximum		
	802.11n, MCS15: -64dBm maximum		
	802.11ac, MCS0: -84dBm maximum		
	802.11ac, MCS9: -59dBm maximum		
	802.11ax, MCS11(HE40): -57dBm maximum		
	802.11ax, MCS11(HE80): -54dBm maximum		
Antenna type	High efficiency antenna with spatial diversity, mounted in the display enclosure		
	Two embedded dual band 2.4/5 GHz antennas are provided to the card to support WLAN		
	MIMO communications and Bluetooth communications		
Form Factor	PCI-Express M.2 MiniCard		
Dimensions	1. Type 2230: 2.3 x 22.0 x 30.0 mm		
	2. Type 1216: 1.67 x 12.0 x 16.0 mm		
Weight	1. Type 2230: 2.8g		
3•	2. Type 126: 1.3q		
Operating Voltage	3.3v +/- 9%		
Temperature	Operating 14° to 158° F (–10° to 70° C)		
	Non-operating -40° to 176° F (-40° to 80° C)		
	Operating 10% to 90% (non-condensing)		
Humidity			



Ala:ad.	On partition		
Altitude	Operating		
LED Activity	LED Amber – Radio OFF; LED Off – Radio ON		
•	etooth 4.0/4.1/4.2/5.0 Wireless Technology		
Bluetooth® Specification	4.0/4.1/4.2/5.0 Compliant		
Frequency Band	2402 to 2480 MHz		
Number of Available Channels	Legacy: 0~79 (1 MHz/CH)		
	BLE: 0~39 (2 MHz/CH)		
Data Rates and Throughput	Legacy: 3 Mbps data rate; throughput up to 2.17 Mbps		
	BLE: 1 Mbps data rate; throughput up to 0.2 Mbps		
	Legacy: Synchronous Connection Oriented links up to 3, 64 kbps, voice channels Legacy: Asynchronous Connection Less links 2178.1 kbps/177.1 kbps asymmetric (3-DH5) or 864 kbps symmetric (3-EV5)		
Transmit Power	The Bluetooth® component shall operate as a Class II Bluetooth device with a maximum transmit power of + 9.5 dBm for BR and EDR.		
Power Consumption	Peak (Tx) 330 mW Peak (Rx) 230 mW		
	Selective Suspend 17 mW		
Bluetooth° Software Supported Link Topology	Microsoft Windows Bluetooth® Software		
Power Management	Microsoft Windows ACPI, and USB Bus Support		
Certifications	FCC (47 CFR) Part 15C, Section 15.247 & 15.249		
Power Management	ETS 300 328, ETS 300 826		
Certifications	Low Voltage Directive IEC950		
	UL, CSA, and CE Mark		
Bluetooth Profiles Supported	BT4.1-ESR 5/6/7 Compliance LE Link Layer Ping		
	LE Dual Mode		
	LE Link Layer		
	LE Low Duty Cycle Directed Advertising		
	LE L2CAP Connection Oriented Channels		
	Train Nudging & Interlaced Scan		
	BT4.2 ESR08 Compliance		
LE Secure Connection- Basic/Full			
	LE Privacy 1.2 –Link Layer Privacy		
	LE Privacy 1.2 —Extended Scanner Filter Policies LE Data Packet Length Extension FAX Profile (FAX) Basic Imaging Profile (BIP)2 Headset Profile (HSP) Hands Free Profile (HFP) Advanced Audio Distribution Profile (A2DP)		
	BT5.1		
	ESR9/10 Compliance LE Advertisement Extensions		
	Channel Selection Algo		
	Limited High Duty Cycle Non-Connectable Advertising		
	2Mbps LE		
	LE Long Range		



Realtek RTL8822CE 802.11ac	2x2 Wi-Fi + BT5	
Wireless LAN Standards	IEEE 802.11a	
	IEEE 802.11b	
	IEEE 802.11g	
	IEEE 802.11n	
	IEEE 802.11ac	
	IEEE 802.11d	
	IEEE 802.11e	
	IEEE 802.11h	
	IEEE 802.11i	
	IEEE 802.11k	
	IEEE 802.11r	
	IEEE 802.11v	
Interoperability	Wi-Fi® CERTIFIED™	
Frequency Band	802.11b/g/n	
•	• 2.402 – 2.482 GHz	
	802.11a/n/ac	
	• 4.9 – 4.95 GHz (Japan)	
	• 5.15 – 5.25 GHz	
	• 5.25 – 5.35 GHz	
	• 5.47 – 5.725 GHz	
	• 5.825 – 5.850 GHz	
Data Rates	• 802.11b: 1, 2, 5.5, 11 Mbps	
	• 802.11g: 6, 9, 12, 18, 24, 36, 48, 54 Mbps	
	• 802.11a: 6, 9, 12, 18, 24, 36, 48, 54 Mbps	
	• 802.11n: MCS 0 ~ MCS 15, (20MHz, and 40MHz)	
	• 802.11ac: MCS0 ~ MCS9, (1SS, and 2SS) (20MHz, 40MHz, and 80MHz)	
Modulation	Direct Sequence Spread Spectrum	
	BPSK, QPSK, CCK, 16-QAM, 64-QAM, 256-QAM	
Security	• IEEE and Wi-Fi® compliant 64 / 128 bit WEP encryption for a/b/g mode only	
•	AES-CCMP: 128 bit in hardware	
	802.1x authentication	
	• WPA, WPA2: 802.1x. WPA-PSK, WPA2-PSK, TKIP, and AES.	
	WPA2 certification	
	• IEEE 802.11i	
	• WAPI	
Network Architecture	Ad-hoc (Peer to Peer)	
Models	Infrastructure (Access Point Required)	
Roaming	IEEE 802.11 compliant roaming between access points	
Output Power	• 802.11b: +14dBm minimum	
•	• 802.11g: +12dBm minimum	
	• 802.11a: +12dBm minimum	
	• 802.11n HT20(2.4GHz): +12dBm minimum	
	• 802.11n HT40(2.4GHz): +12dBm minimum	
	• 802.11n HT20(5GHz): +10dBm minimum	
	• 802.11n HT40(5GHz): +10dBm minimum	
	• 802.11ac VHT80(5GHz): +10dBm minimum	
Power Consumption	• Transmit mode2.0 W	
	• Receive mode 1.6 W	
	• Idle mode (PSP) 180 mW (WLAN Associated)	
	• Idle mode 50 mW (WLAN unassociated)	
	Connected Standby 10mW	
	Radio disabled 8 mW	



Power Management	ACDI and DCI Evar	ess compliant nower management	
rowei management	ACPI and PCI Express compliant power management 802.11 compliant power saving mode		
Receiver Sensitivity	802.11b, 1Mbps: -93.5dBm maximum		
Receiver Sensitivity		: -84dBm maximum	
		s: -86dBm maximum	
	802.11a/g, 54Mbps: -72dBm maximum 802.11n, MCS07: -67dBm maximum		
	802.11n, MCS15: -64dBm maximum		
	802.11n, MCS15: -64dBm maximum 802.11ac, MCS0: -84dBm maximum		
	802.11ac, MCS9: -		
Antenna type		tenna with spatial diversity, mounted in the display enclosure	
Antenna type	Thigh efficiency an	terma with spatial diversity, mounted in the display effetosure	
	Two embedded du	ual band 2.4/5 GHz antennas are provided to the card to support WLAN	
		tions and Bluetooth communications	
Form Factor		liniCard with CNVi Interface	
Dimensions	1. Type 2230 : 2.3		
Dimensions		7 x 12.0 x 16.0 mm	
Weight	1. Type 2230 : 2.8		
Weight	2. Type 126: 1.3g	9	
Operating Voltage	3.3v +/- 9%		
Temperature	Operating	14° to 158° F (–10° to 70° C)	
remperature	Non-operating	-40° to 176° F (-40° to 80° C)	
Humidity	Operating	10% to 90% (non-condensing)	
indiniarty	Non-operating	5% to 95% (non-condensing)	
Altitude	Operating	0 to 10,000 ft (3,048 m)	
Attitude		0 to 50,000 ft (3,048 m)	
LED Activity	Non-operating 0 to 50,000 ft (15,240 m) LED Amber – Radio OFF;		
LLD Activity	LED AMber – Radio OFF; LED Off – Radio ON		
	- I		
HP Integrated Module with Bluetoot	th 4.0/4.1/4.2/5.0 W	lireless Technology	
Bluetooth® Specification	4.0/4.1/4.2/5.0 Co	mpliant	
Frequency Band	2402 to 2480 MHz		
Number of Available Channels	Legacy: 0~79 (1 MHz/CH)		
	BLE: 0~39 (2 MHz/CH)		
Data Rates and Throughput	Legacy: 3 Mbps data rate; throughput up to 2.17 Mbps		
	BLE: 1 Mbps data rate; throughput up to 0.2 Mbps		
	Legacy: Synchronous Connection Oriented links up to 3, 64 kbps, voice channels		
	Legacy: Asynchronous Connection Unerted links up to 3, 64 kbps, voice chainlets Legacy: Asynchronous Connection Less links 2178.1 kbps/177.1 kbps asymmetric (3-DI 864 kbps symmetric (3-EV5)		
Transmit Power	The Bluetooth component shall operate as a Class II Bluetooth device with a maximum		
Talisilit Fower	transmit power of + 4 dBm for BR and EDR.		
Power Consumption	Peak (Tx) 330 mW		
rower consumption	Peak (TX) 330 mW Peak (Rx) 230 mW		
	Selective Suspend 17 mW		
Divisional & Coffee on Commonted	· · · · · · · · · · · · · · · · · · ·		
Bluetooth® Software Supported	Microsoft Windows Bluetooth® Software		
Link Topology	FTC 200 220 FTC 200 025		
Power Management	ETS 300 328, ETS 300 826		
Certifications	FCC (47 CFR) Part 15C, Section 15.247 & 15.249		
1			
Power Management Certifications	ETS 300 328, ETS 3	300 826	



	Low Voltage Directive IEC950	
	UL, CSA, and CE Mark	
Bluetooth Profiles Supported	BT4.1-ESR 5/6/7 Compliance	
	LE Link Layer Ping	
	LE Dual Mode	
	LE Link Layer	
	LE Low Duty Cycle Directed Advertising	
	LE L2CAP Connection Oriented Channels	
	Train Nudging & Interlaced Scan	
	BT4.2 ESR08 Compliance	
	LE Secure Connection- Basic/Full	
	LE Privacy 1.2 –Link Layer Privacy	
	LE Privacy 1.2 –Extended Scanner Filter Policies	
	LE Data Packet Length Extension	
	FAX Profile (FAX)	
	Basic Imaging Profile (BIP)2	
	Headset Profile (HSP)	
	Hands Free Profile (HFP)	
	Advanced Audio Distribution Profile (A2DP)	

Realtek 802.11a/b/g/n/ac (1x	1) WiFi® and Bluetooth® 4.2 Combo	
Wireless LAN Standards	IEEE 802.11a	
	IEEE 802.11b	
	IEEE 802.11g	
	IEEE 802.11n	
	IEEE 802.11ac	
	IEEE 802.11d	
	IEEE 802.11e	
	IEEE 802.11h	
	IEEE 802.11i	
	IEEE 802.11k	
	IEEE 802.11r	
	IEEE 802.11v	
Interoperability	Wi-Fi® CERTIFIED™	
Frequency Band	802.11b/g/n	
	• 2.402 – 2.482 GHz	
	802.11a/n/ac	
	• 4.9 – 4.95 GHz (Japan)	
	• 5.15 – 5.25 GHz	
	• 5.25 – 5.35 GHz	
	• 5.47 – 5.725 GHz	
	• 5.825 – 5.850 GHz	
Data Rates	• 802.11b: 1, 2, 5.5, 11 Mbps	
	• 802.11g: 6, 9, 12, 18, 24, 36, 48, 54 Mbps	
	• 802.11a: 6, 9, 12, 18, 24, 36, 48, 54 Mbps	
	• 802.11n: MCS 0 ~ MCS 15, (20MHz, and 40MHz)	
	• 802.11ac : MCS0 ~ MCS9, (1SS, and 2SS) (20MHz, 40MHz & 80MHz)	
Modulation	Direct Sequence Spread Spectrum	
	BPSK, QPSK, CCK, 16-QAM, 64-QAM, 256-QAM	
Security	• IEEE and Wi-Fi® compliant 64 / 128 bit WEP encryption for a/b/g mode only	
	AES-CCMP: 128 bit in hardware	
	802.1x authentication	
	• WPA, WPA2: 802.1x. WPA-PSK, WPA2-PSK, TKIP, and AES.	
	WPA2 certification	



	• IEEE 802.11i			
	• WAPI			
Network Architecture	Ad-hoc (Peer to Peer)			
Models				
Roaming	Infrastructure (Access Point Required) IEEE 802.11 compliant roaming between access points			
Output Power	• 802.11b: +14dBm minimum			
output i owei	• 802.11g: +12dB			
	• 802.11a: +12dB			
	802.11n HT20(2.4GHz): +12dBm minimum 802.11n HT40(2.4GHz): +12dBm minimum 802.11n HT20(5GHz): +10dBm minimum 802.11n HT40(5GHz): +10dBm minimum			
	• 802.11ac VHT80	(5GHz): +10dBm minimum		
Power Consumption	• Transmit mode :	2.0 W		
•	• Receive mode :1	.6 W		
	• Idle mode (PSP)	180 mW (WLAN Associated)		
	• Idle mode :50 m	W (WLAN unassociated)		
	 Connected Stand 	lby/Modern Standby: 10mW		
	• Radio disabled: 8			
Power Management	ACPI and PCI Expre	ess compliant power management		
		power saving mode		
Receiver Sensitivity		-93.5dBm maximum		
	,	: -84dBm maximum		
		s : -86dBm maximum		
		802.11a/g, 54Mbps : -72dBm maximum		
	802.11n, MCS07 : -67dBm maximum 802.11n, MCS15 : -64dBm maximum 802.11ac, MCS0 : -84dBm maximum			
	802.11ac, MCS9 : -59dBm maximum			
Antenna type	High efficiency antenna with spatial diversity, mounted in the display enclosure			
	Two embedded dual band 2.4/5 GHz antennas are provided to the card to support WLAN			
		tions and Bluetooth communications		
Form Factor	PCI-Express M.2 M			
Dimensions	Type 2230 : 2.3 x 2	22.0 x 30.0 mm		
Weight	Type 2230 : 2.8g			
Operating Voltage	3.3v +/- 9%	1404 45005 (4004 700 5)		
Temperature	Operating	14° to 158° F (–10° to 70° C)		
11	Non-operating	-40° to 176° F (-40° to 80° C)		
Humidity	Operating	10% to 90% (non-condensing)		
Altitude	Non-operating	5% to 95% (non-condensing)		
Attitude	Operating	0 to 10,000 ft (3,048 m)		
LED Activity	Non-operating	0 to 50,000 ft (15,240 m)		
LED Activity	LED Amber – Radio OFF; LED Off – Radio ON			
HP Integrated Module with Blueto	oth 4.0/4.1/4.2 Wirel	ess Technology		
Bluetooth® Specification	4.0/4.1/4.2 Compli	ant		
Frequency Band	·			
	2402 to 2480 MHz			
Number of Available Channels	Legacy: 0~79 (1 MHz/CH)			
	BLE: 0~39 (2 MHz/(
Data Rates and Throughput		a rate; throughput up to 2.17 Mbps		
	BLE: 1 Mbps data rate; throughput up to 0.2 Mbps			
	Legacy: Synchronous Connection Oriented links up to 3, 64 kbps, voice channels			
Legacy. Synchronous connection offences thinks up to 3, or keps, voice chainless				



	Legacy: Asynchronous Connection Less links 2178.1 kbps/177.1 kbps asymmetric (3-DH5) o 864 kbps symmetric (3-EV5)		
Transmit Power	The Bluetooth® component shall operate as a Class II Bluetooth® device with a maximum transmit power of +4 dBm for BR and EDR.		
Power Consumption	Peak (Tx) 330 mW Peak (Rx) 230 mW Selective Suspend 17 mW		
Electrical Interface	USB 2.0 compliant		
Bluetooth® Software Supported Link Topology	Microsoft Windows Bluetooth® Software		
Power Management	Microsoft Windows ACPI, and USB Bus Support		
Certifications	FCC (47 CFR) Part 15C, Section 15.247 & 15.249		
Power Management	ETS 300 328, ETS 300 826		
Certifications	Low Voltage Directive IEC950		
	UL, CSA, and CE Mark		
Bluetooth Profiles Supported	BT4.1-ESR 5/6/7 Compliance		
	LE Link Layer Ping		
	LE Dual Mode		
	LE Link Layer LE Low Duty Cycle Directed Advertising		
	LE L2CAP Connection Oriented Channels		
	Train Nudging & Interlaced Scan		
	BT4.2 ESR08 Compliance		
	LE Secure Connection- Basic/Full		
	LE Privacy 1.2 –Link Layer Privacy		
	LE Privacy 1.2 –Extended Scanner Filter Policies		
	LE Data Packet Length Extension		
	FAX Profile (FAX)		
	Basic Imaging Profile (BIP)2		
	Headset Profile (HSP)		
	Hands Free Profile (HFP)		
	Advanced Audio Distribution Profile (A2DP)		



Technical Specifications – Input/Output Devices

I/O DEVICES

Physical Characteristics	Keys	104, 105, 106, 107, 109 layout (depending upon country)
	Dimensions (L x W x H)	171.97 x 68.35 x 8.27 in (436.8± 1.5 x 137.6± 1.0 x 21.0± 1.0 cm)
	Weight	1.32 lb (0.6± 0.08 kg)
Electrical	Operating voltage	4.4-5.25VDC
	Power consumption	50-mA maximum (with 5 VDC power supplied and three LEDs ON)
	System interface	USB or PS/2
	ESD	Contact Discharge: 2, 4,6,8KV Air Discharge: 2, 4, 8,10,12.5KV
	EMI - RFI	Conforms to FCC rules for a Class B computing device
Mechanical	Keycaps	Low-profile design
	Switch actuation	60±12.5g nominal peak force with tactile feedback
	Switch life	10 million keystrokes (Life tester)
	Switch type	Contamination-resistant switch membrane
	Key-leveling mechanisms	For all double-wide and greater-length keys
	Cable length	6 ft (1.8 m)
Environmental	Acoustics	43-dBA maximum sound pressure level
	Operating temperature	50° to 122° F (10° to 50° C)
	Non-operating temperature	Minus 30 degress to 60 degress Celsius
	Operating humidity	10% to 90% (non-condensing at ambient)
	Non-operating humidity	20% to 80% (non-condensing at ambient)
	Operating shock	40 g, six surfaces
	Non-operating shock	80 g, six surfaces
	Operating vibration	2-g peak acceleration
	Non-operating vibration	4-g peak acceleration
	Drop (out of box)	26 in (66 cm) on carpet, six-drop sequence
	Drop (in box)	30 in (76.2 cm) on concrete, 16-drop sequence
Approvals	UL, FCC, CE Mark, TUV GS, VCCI	, BSMI, RCM, KCC
Ergonomic compliance	ANSI HFS 100, ISO 9241-4, and	I TUVGS

HP USB Business Slim Wired SmartCard CCID Keyboard		
Physical Characteristics	Keys	104, 105, 109 layout (depending upon country)



	Dimensions (L x W x H)	17.34 x 5.68 x 0.78in (440.6 x 144.5 x 1.98 cm)	
	Weight	1.32 lb (598g)	
Electrical	Operating voltage	5 VDC, +/-5%	
	Power consumption	100mA (All LED on)	
	System interface	USB Type A plug connector	
	ESD	Contact Discharge: 8 KV Air Discharge: 12.5 KV	
	EMI - RFI	Conforms to FCC rules for a Class B computing device	
Mechanical	Keycaps	Low-profile design	
	Switch actuation	60±10g nominal peak force with tactile feedback	
	Switch life	10 million keystrokes (Life tester)	
	Switch type	Contamination-resistant switch membrane	
	Key-leveling mechanisms	For all double-wide and greater-length keys	
	Cable length	6 ft (1.8 m)	
Environmental	Acoustics	43-dBA maximum sound pressure level	
	Operating temperature	50° to 122° F (10° to 50° C)	
	Non-operating temperature	-22° to 140° F (-30° to 60° C)	
	Operating humidity	10% to 90% (non-condensing at ambient)	
	Non-operating humidity	20% to 80% (non-condensing at ambient)	
	Operating shock	40 g, six surfaces	
	Non-operating shock	80 g, six surfaces	
	Operating vibration	2-g peak acceleration	
	Non-operating vibration	4-g peak acceleration	
	Drop (out of box)	26 in (66 cm) on carpet, six-drop sequence	
	Drop (in box)	30 in (76.2 cm) on concrete, 16-drop sequence	
Approvals	CE Marking, TUV, EAC, FCC, cUL	CE Marking, TUV, EAC, FCC, cULus/CSAus, ICES, RCM, VCCI, KCC, BSMI	
Ergonomic compliance	ISO 9241-4, TUVGS		

HP USB & PS/2 Washable Standalone Wired Keyboard		
Physical Characteristics	Keys	104, 105 layout (depending upon country)
	Dimensions (L x W x H)	17.68 x 6.68 x 1.22 in (449.18 x 169.66 x31.2 mm)
	Weight	1.57 lb (710g)
Electrical	Operating voltage	5V +- 5%
	Power consumption	50mA
	System interface	USB Type A plug connector



ESD	Contact Discharge: 8 KV Air Discharge: 15 KV
	, , , , , , , , , , , , , , , , , , ,
EMI - RFI	Conforms to FCC rules for a Class B computing device
Keycaps	Low-profile design
Switch actuation	55±10g nominal peak force with tactile feedback
Switch life	20 million keystrokes (Life tester)
Switch type	Contamination-resistant switch membrane
Key-leveling mechanisms	For all double-wide and greater-length keys
Cable length	ft (2.2 m)
Acoustics	43-dBA maximum sound pressure level
Operating temperature	50° to 122° F (10° to 50° C)
Non-operating temperature	-4° to 149° F (-20° to 65° C)
Operating humidity	10% to 95% (non-condensing at ambient)
Non-operating humidity	0% to 95% (non-condensing at ambient)
Operating shock	40 g, six surfaces
Non-operating shock	80 g, six surfaces
Operating vibration	2-g peak acceleration
Non-operating vibration	4-g peak acceleration
Drop (out of box)	26 in (66 cm) on carpet, six-drop sequence
Drop (in box)	30 in (76.2 cm) on concrete, 16-drop sequence
UL, cUL, FCC, CE, TUV GS, VCCI, E	3SMI, RCM, KCC, USB-IF, WHQL, EN/IEC 60601-1, IP66/NEMA4X
ANSI HFS 100, ISO 9241-4, and TUVGS	
	Switch actuation Switch life Switch type Key-leveling mechanisms Cable length Acoustics Operating temperature Non-operating temperature Operating humidity Non-operating humidity Operating shock Non-operating shock Operating vibration Non-operating vibration Drop (out of box) Drop (in box) UL, cUL, FCC, CE, TUV GS, VCCI, E

HP USB Wired Keyboard		
Physical Characteristics	Keys	104, 105, 106, 108, 109 layouts
	Dimensions (L x W x H)	18.12 x 6.47 x 1.10 in (460.28 x 164.31 x 27.88 mm)
	Weight	1.98 lb (900g) min
Electrical	Operating voltage	5 VDC, +/-5%
	Power consumption	50mA Max (All LED on)
	System interface	USB Type A plug connector
	ESD	Contact Discharge: 8 KV Air Discharge: 15 KV
	EMI - RFI	Conforms to FCC rules for a Class B computing device
Mechanical	Keycaps	Low-profile design
	Switch actuation	60±14g nominal peak force with tactile feedback
	Switch life	20 million keystrokes (Life tester)
	Switch type	Contamination-resistant switch membrane



	Key-leveling mechanisms	For all double-wide and greater-length keys	
	Cable length	6 ft (1.8 m)	
Environmental	Acoustics	43-dBA maximum sound pressure level	
	Operating temperature	50° to 122° F (10° to 50° C)	
	Non-operating temperature	-22° to 140° F (-30° to 60° C)	
	Operating humidity	10% to 90% (non-condensing at ambient)	
	Non-operating humidity	20% to 80% (non-condensing at ambient)	
	Operating shock	40 g, six surfaces	
	Non-operating shock	80 g, six surfaces	
	Operating vibration	2-g peak acceleration	
	Non-operating vibration	4-g peak acceleration	
	Drop (out of box)	26 in (66 cm) on carpet, six-drop sequence	
	Drop (in box)	30 in (76.2 cm) on concrete, 16-drop sequence	
Approvals	CUL, FCC, CE Mark, TUV GS, VCC	CUL, FCC, CE Mark, TUV GS, VCCI, BSMI, RCM, KCC, EAC	
Ergonomic compliance	TUVGS		

HP Universal USB Wired Keyboard		
Physical Characteristics	Keys	104, 105 layout (depending upon country)
	Dimensions (L x W x H)	18.15 x 6.02 x 1.08 in (461 x 153 x 27.4 mm)
	Weight	1.32 lb (600g) min
Electrical	Operating voltage	5 VDC, +/-5%
	Power consumption	50mA Max (All LED on)
	System interface	USB Type A plug connector
	ESD	Contact Discharge: 8 KV Air Discharge: 15 KV
	EMI - RFI	Conforms to FCC rules for a Class B computing device
Mechanical	Keycaps	Mid-profile design
	Switch actuation	60±10g nominal peak force with tactile feedback
	Switch life	10 million keystrokes (Life tester)
	Switch type	Contamination-resistant switch membrane
	Key-leveling mechanisms	For all double-wide and greater-length keys
	Cable length	6 ft (1.8 m)
	Microsoft PC 99 - 2001	Mid-profile design
Environmental	Acoustics	43-dBA maximum sound pressure level
	Operating temperature	50° to 122° F (10° to 50° C)
	Non-operating temperature	-22° to 140° F (-30° to 60° C)



	Operating humidity	10% to 90% (non-condensing at ambient)
	Non-operating humidity	20% to 80% (non-condensing at ambient)
	Operating shock	40 g, six surfaces
	Non-operating shock	80 g, six surfaces
	Operating vibration	2-g peak acceleration
	Non-operating vibration	4-g peak acceleration
	Drop (out of box)	26 in (66 cm) on carpet, six-drop sequence
	Drop (in box)	30 in (76.2 cm) on concrete, 16-drop sequence
Approvals	UL, FCC, CE Mark, TUV GS, VCCI, BSMI, RCM, KCC, EAC	
Ergonomic compliance	TUVGS	

HP Universal USB Wired	Mouse	
Dimensions (H x L x W)	4.53 x 2.50 x 1.40 in (115 x 63.46 x 35.48 mm)	
Weight	0.18lb (80g)	
Environmental	Operating temperature	50° to 122° F (10° to 50° C)
	Non-operating temperature	-22° to 140° F (-30° to 60° C)
	Operating humidity	10% to 90% (non-condensing at ambient)
	Non-operating humidity	20% to 80% (non-condensing at ambient)
	Operating shock	40 g, six surfaces
	Non-operating shock	80 g, six surfaces
	Operating vibration	2-g peak acceleration
	Non-operating vibration	4-g peak acceleration
Electrical	Operating voltage	5 VDC, +/-5%
	Power consumption (typical)	50mA Max
	Resolution	1,000 DPI
	Sensor	Pixart PAN3606DL
	Tracking speed	30 inch/sec (max)
	Tracking acceleration	9G(max), 1G=9.8m/s2
Mechanical	Connector	USB 2.0
	Cable length	6 ft (1.8 m)
	Color	Jack Black
Regulatory approvals	Compliant	UL, FCC, CE Mark, TUV GS, VCCI, BSMI, RCM, KCC, EAC

HP Optical Mouse		
Dimensions (H x L x W)	4.53 x 2.48 x1.46 in (115.2x 63	x37 mm)
Weight	0.22lb (101.6g)	
Environmental	Operating temperature	41° to 122° F (5° to 50° C)
	Non-operating temperature	(-4° to 140° F)(-20° to 60° C)

	Operating humidity	10% to 85% (non-condensing at ambient)
	Non-operating humidity	5% to 95% (non-condensing at ambient)
	Operating shock	40 g, six surfaces
	Non-operating shock	80 g, six surfaces
	Operating vibration	2-g peak acceleration
	Non-operating vibration	4-g peak acceleration
Electrical	Tracking speed	30 inch/sec (max)
	Tracking acceleration	8G(max), 1G=9.8m/s2
	System interface	USB or PS/2
Mechanical	Switch actuation	60±15g nominal peak force with tactile feedback
	Switch life	3 million keystrokes (Life tester)
	Switch type	Contamination-resistant switch membrane
	Key-leveling mechanisms	For all double-wide and greater-length keys
	Cable length	6 ft (1.8 m)
	Color	Jack Black
Regulatory approvals	Compliant	UL, FCC, CE Mark, TUV GS, VCCI, BSMI, RCM, KCC

HP USB 1000dpi Laser M	ouse	
Dimensions (H x L x W)	115 x 62.9 x 37 mm (L x W x H)	
Weight	0.22lb (101.6g)	
Environmental	Operating temperature	50° to 122° F (10° to 50° C)
	Non-operating temperature	-22° to 140° F (-30° to 60° C)
	Operating humidity	10% to 90% (non-condensing at ambient)
	Non-operating humidity	20% to 80% (non-condensing at ambient)
	Operating shock	40 g, six surfaces
	Non-operating shock	80 g, six surfaces
	Operating vibration	2-g peak acceleration
	Non-operating vibration	4-g peak acceleration
Electrical	Operating voltage	5 VDC, +/-5%
	Power consumption (typical)	100mA
	Resolution	1,000 DPI
	Sensor	PixArt vendor Laser USB mouse sensor
	Tracking speed	30 inch/sec (max)
	Tracking acceleration	8G(max), 1G=9.8m/s2
Mechanical	Connector	USB 2.0
	Cable length	6 ft (1.8 m)
	Color	Jack Black
Regulatory approvals	Compliant	UL, FCC, CE Mark, TUV GS, VCCI, BSMI, RCM, KCC, EAC



HP USB Fingerprint Mous	se	
Dimensions (H x L x W)	107 x 67 x 38.7 mm	
Weight	85 g	
Environmental	Operating temperature	50° to 122° F (10° to 50° C)
	Non-operating temperature	-22° to 140° F (-30° to 60° C)
	Operating humidity	10% to 90% (non-condensing at ambient)
	Non-operating humidity	20% to 80% (non-condensing at ambient)
	Operating shock	40 g, six surfaces
	Non-operating shock	80 g, six surfaces
	Operating vibration	2-g peak acceleration
	Non-operating vibration	4-g peak acceleration
Electrical	Operating voltage	5 VDC, +/-5%
	Power consumption (typical)	130mA
	Resolution	1,200 DPI
	Sensor	PixArt vendor Laser USB mouse sensor
	Tracking speed	30 inch/sec (max)
	Tracking acceleration	8G(max), 1G=9.8m/s2
Mechanical	Connector	USB 2.0
	Cable length	6 ft (1.8 m)
	Color	Jack Black
Regulatory approvals	Compliant	UL, FCC, CE Mark, TUV GS, VCCI, BSMI, RCM, KCC, EAC



Technical Specifications – Audio/Multimedia

AUDIO/MULTIMEDIA

HP ProDesk 405 G6 Desktop Mini PC Type Integrated

HD Stereo Codec Realtek ALC3205 / Realtek ALC 3867

Neutrex ALC3203 / Neutrex ALC3007

Audio I/O Ports Front: Headset connector supports a CTIA and style headset and is retaskable as a Line-in, Line-

out, Microphone-in or Headphone-out port

Internal Speaker Amplifier 2W class D mono amplifier for the internal speaker only. External speakers must be powered

Multi-streaming Capable Playback multi-streaming can be enabled in the audio control panel to allow independent audio

streams to be sent to/from the front and rear jacks or integrated speaker.

Sampling Independent sampling rates for DAC's and ADC's; supports resolutions from 16 to 24-bit; 44.1 kHz

to 192 kHz for DAC and 44.1 kHz to 96 kHz for ADC

Wavetable Syntheses Yes - Uses OS soft wavetable

Analog Audio Yes

of Channels on Line-Out Stereo (Left & Right channels)

Internal Speaker Yes

HP ProDesk 405 G6 Small Form Factor PC

Type Integrated

HD Stereo Codec Realtek ALC3205 / Realtek ALC 3867

Audio I/O Ports Front: Headset connector supports a CTIA and style headset and is retaskable as a Line-in, Line-

out, Microphone-in or Headphone-out port Rear: Line-out, port, 3.5mm and support stereo

Internal Speaker Amplifier 2W class D mono amplifier for the internal speaker only. External speakers must be powered

Multi-streaming Capable Playback multi-streaming can be enabled in the audio control panel to allow independent audio

streams to be sent to/from the front and rear jacks or integrated speaker.

Sampling Independent sampling rates for DAC's and ADC's; supports resolutions from 16 to 24-bit; 44.1 kHz

to 192 kHz for DAC and 44.1 kHz to 96 kHz for ADC

Wavetable Syntheses Yes - Uses OS soft wavetable

Analog Audio Yes

of Channels on Line-Out Stereo (Left & Right channels)

Internal Speaker Yes

Technical Specifications – Power

POWER

<u>DM</u>		<u>SFF</u>
External Power Supplies	65W EPS, 88% average efficiency at 115V & 89% at 230Vac	N/A
80 PLUS Gold	N/A	180W active PFC / 80 PLUS Gold 87/90/87% efficient at 20/50/100% load (115V) 90/92/89% efficient at 20/50/100% load (230V)
80 PLUS Platinum	N/A	210W active PFC 90/92/89% efficient at 20/50/100% load (115V) 91/93/90% efficient at 20/50/100% load (230V)
Operating Voltage Range	90Vac~264Vac	90Vac~264Vac
Rated Voltage Range	100Vac~240Vac	100Vac~240Vac
Rated Line Frequency	50HZ~60HZ	50HZ~60HZ
Operating Line Frequency	47HZ~63HZ	47HZ~63HZ
Rated Input Current with Energy Efficient* Power Supply	65W≦1.7A	180W Gold ≦2.3A 210W Platinum ≦2.5A
DC Output	+19.5V	+12V
Current Leakage (NFPA 99: 2012)	Less than 500 microamps of leakage current at 264 Vac with the ground wire disconnected, as required for Non-patient Electrical Appliances and Equipment used in a patient care facility or that contact patients in normal use. Per section 10.3.5.1. Less than 100 microamps of leakage current at 264 Vac with the ground wire intact with normal polarity, as required for Non-patient Electrical Appliances and Equipment used in a patient care facility or that contact patients in normal use. Per section 10.3.5.1.	Less than 500 microamps of leakage current at 264 Vac with the ground wire disconnected, as required for Non-patient Electrical Appliances and Equipment used in a patient care facility or that contact patients in normal use. Per section 10.3.5.1. Less than 100 microamps of leakage current at 264 Vac with the ground wire intact with normal polarity, as required for Non-patient Electrical Appliances and Equipment used in a patient care facility or that contact patients in normal use. Per section 10.3.5.1.

Technical Specifications – Power

Power Supply Fan	N/A	50 mm variable speed
Power cord length	6.0 ft. (1.83 m)	6.0 ft. (1.83 m)
	65W: 90 x 51 x 28.5mm & 102 x 55 x 30mm	200 x 85 x 53 mm

The power supply shall comply with harmonic input current requirements as detailed in EN61000-3-2 and JEIDA MITI standards. The harmonic input current requirements must be met under the following operating conditions:

Load Requirements: 50% and 100%

Input Voltage: 230Vac/50Hz.

For active power factor correction the power factor at 50% &100% loads shall be greater than 0.9 over the entire nominal input voltage range (100-127VAC and 200-240VAC).

Condition	Standard Efficiency	82/85/82%	85/88/85%	87/90/87%	90/92/89%	Input Voltage
10% of Rated Load	-	75%	81%	84%	86%	115Vac/60HZ
20% of Rated Load	-	82%	85%	87%	90%	115Vac/60HZ
50% of Rated Load	-	85%	88%	90%	92%	115Vac/60HZ
50% Of Rateu Load	PF>0.9	PF>0.9	PF>0.9	PF>0.9	PF>0.95	
100% of Rated Load	70%	82%	85%	87%	89%	115Vac/60HZ
100% of Rateu Load	PF>0.9	PF>0.9	PF>0.9	PF>0.9	PF>0.9	230Vac/50HZ



Miscellaneous Features

WEIGHTS & DIMENSIONS1

	<u>DM</u>	<u>SFF</u>
Chassis (W x D x H)	6.97 x 6.89 x 1.35 in 177 x 175 x 34.2 mm	10.6 x 11.9 x 3.7 in 270 x 303 x 95 mm
System Volume	64 cu in 1.05 L	474 cu in 7.8 L
System Weight ¹	2.74 lbs 1.25 kg	8.6 lbs 3.9 kg
Max Supported Weight (desktop orientation)	N/A	77 lbs 35 kg
Packaging Dimension W x D	19.57 x 5.04 x 8.78 in (497 x 128 x 223 mm)	15.52 x 8.07 x 19.65 in (394 x 205 x 499 mm)
	MPP : 19.61 x 9.25 x 5.20 in (498 x 235 x 132 mm)	MPP : 15.52 x 8.07 x 19.65 in (394 x 205 x 499 mm)
Shipping Weight	6.52 lbs (2.97 kg)	15.37 lbs (6.97 kg)
	MPP : 7.50 lbs (3.40 kg)	MPP : 15.86 lbs (7.2 kg)
Palletization Profile	18-units per layer 5 or 6 layers max depending on details of air freight 90 or 108 units per pallet depending on details of air freight 45.354 x 39.13 x 57.80 in, 1152 x 994 x 1468 mm (include pallet)	6-units per layer 11 layers max 66 per pallet 47.24 x 39.37 x 93.90 in, 1200 x 1000 x 2380 mm (including pallet)
Palletization Profile (Molded Pulp)	10-units per layer 10 to 19 layers max depending on details of freight 100 or 190 units per pallet depending on details of freight 46.26 x 39.21 x 103.74 in, 1175 x 996 x 2635 mm (including pallet)	6-units per layer 11 layers max 66 per pallet 47.24 x 39.37 x 93.90 in 1200 x 1000 x 2380 mm (including pallet)

- 1. Packaging material used will vary by country
- 2. Configured with 1 HDD & 1 ODD; DM configured with 1 HDD only

Miscellaneous Features

MISCELLANEOUS FEATURES

Management Features

- Advanced Configuration and Power Management Interface (ACPI). Allows the system to wake from a low power mode.
 Controls system power consumption, making it possible to place individual cards and peripherals in a low-power or powered-off state without affecting other elements of the system.
- Dual State Power Button; acts as both an on/off button and a suspend-to-sleep button

Serviceability Features

- Dual colored power LED on front of computer to indicate either normal or fault condition
- Diagnostic LED Explanation Table:
 - Power LED will blink red 2 to 5 times, then blink white 2 or more times, then repeat (with beep tones for each blink initially):
 - 2 red + 2 white User must provide file for BIOS recovery (USB storage typically)
 - 2 red + 3 white User must enter a key sequence to proceed with recovery by policy
 - 2 red + 4 white BIOS recovery is in progress
 - 3 red + 2 white Memory could not be initialized
 - 3 red + 3 white Graphics adaptor could not be found
 - 3 red + 4 white Power supply failure / not connected
 - 3 red + 5 white Processor not installed or unsupported processor.
 - 3 red + 6 white Current processor does not support an enabled feature
 - 4 red + 2 white Processor has exceeded its temperature threshold / system thermal shutdown
 - 4 red + 3 white System internal temperature has exceeded its threshold
 - 5 red + 2 white System controller firmware is not valid
 - 5 red + 3 white System controller detected BIOS is not executing
 - 5 red + 4 white BIOS could not complete initialization / mainboard failure
 - 5 red + 5 white
 System controller rebooted the system after a health or recovery timer triggered
- HP PC Hardware Diagnostics UEFI:
 - This utility enables hardware level testing outside the operating system on many components. The diagnostics can be invoked by pressing F2 at POST, and is available as a download from HP Support
- System/Emergency ROM
- Flash ROM
- CMOS Battery Holder for easy replacement
- Flash Recovery with Video Configuration Record Software
- 5 Aux Power LED on System PCA
- Processor ZIF Socket for easy Upgrade
- Over-Temp Warning on Screen (Requires IM Agents)
- DIMM Connectors for easy Upgrade
- Clear CMOS Button
- NIC LEDs (integrated) (Green & Amber)
- Dual Color Power and HD LED To Indicate Normal Operations and Fault Conditions
- Color coordinated cables and connectors
- Tool-less Hood Removal
- Front power switch
- System memory can be upgraded without removing the system board or any internal components
- Tool-less Hard Drive, memory & optical drive removal
- Green Pull Tabs, and Quick Release Latches for easy Identification



Miscellaneous Features

Additional Features	Description
Product Orientation	Small Form Factor (SFF) can be oriented as either a desktop (horizontal) or a tower (vertical) with optional vertical stand. Desktop (horizontal) or a tower (vertical)
	with optional vertical stand.
Boot Sectors Protection	MBR and GPT sectors of the hard drive are critical to booting the operating system. By saving the MBR or GPT data (depending on the how the OS was installed), the BIOS will be able to monitor for changes and allow the user to override them with the backup copy at boot-up.
Drive Protection System	DPS Access through F10 Setup during Boot
	A diagnostic hard drive self- test. It scans critical physical components and every sector of the hard drive for physical faults and then reports any faults to the user
	Running independently of the operating system, it can be accessed through a Windows-based diagnostics utility or through the computer's setup procedure. It produces an evaluation on whether the hard drive is the source of the problem and needs to be replaced
	The system expands on the Self-Monitoring, Analysis, and Reporting Technology (SMART), a continuously running systems diagnostic that alerts the user to certain types of failures
SMART Technology (Self-Monitoring, Analysis and Reporting Technology)	Allows hard drives to monitor their own health and to raise flags if imminent failures were predicted
SMART I - Drive Failure Prediction	Predicts failures before they occur. Tracks fault prediction and failure indication parameters such as re-allocated sector count, spin retry count, calibration retry count
SMART II - Off-Line Data Collection	By avoiding actual hard drive failures, SMART hard drives act as "insurance" against unplanned user downtime and potential data loss from hard drive failure
SMART III - Off-Line Read Scanning with Defect Reallocation	IOEDC: I/O Error Detection Circuitry
SMART IV - End-to-End CRC for hard drives	Detects errors in Read/Write buffers on HDD cache RAM



After Market Options

AFTER MARKET OPTIONS

Graphics Solutions	<u>DM</u>	<u>SFF</u>	<u>Part Number</u>
AMD Radeon RX 550X 4GB DP Display Card	X	X	5LH79AA
AMD Radeon R7 430 2GB 2DP Card	X	X	3MQ82AA
AMD Radeon R7 430 2GB DP+VGA Card	X	X	5JW81AA
NVIDIA® GeForce® GT 730 2GB DP DVI Card	X	X	Z9H51AA
HP DisplayPort™ To HDMI True 4k Adapter	X	X	2JA63AA
HP DVI Cable Kit	X	X	DC198A
HP HDMI Standard Cable Kit	X	X	T6F94AA
HP DisplayPort™ Cable Kit	X	X	VN567AA
HP DisplayPort™ To VGA Adapter	X	X	AS615AA
HP DisplayPort™ To DVI-D Adapter	X	Х	FH973AA

Desktop Mini Accessories	<u>DM</u>	<u>SFF</u>	<u>Part Number</u>
HP Desktop Mini Port Cover v2	Х		13L69AA
HP Desktop Mini 2.5" SATA Drive Bay kit v2	Х		13L70AA
HP Desktop Mini LockBox V2	Х		3EJ57AA
HP Desktop Mini DVD-Writer ODD Expansion Module	X (Either		K9Q83AA
HP Desktop Mini I/O Expansion Module	one)		K9Q84AA
HP Desktop Mini Security/Dual VESA Sleeve v3	Х		13L67AA
HP Desktop Mini Security/Dual VESA Sleeve v3 With Power Supply Holder	Х		13L68AA
HP B300 PC Mounting Bracket with Power Supply Holder	Х		7DB37AA
HP Desktop Mini Vertical Chassis Stand	Х		G1K23AA
HP DM Power Supply Holder Kit v2	Х		7DB38AA

Data Storage Drives	<u>DM</u>	<u>SFF</u>	<u>Part Number</u>
HP PCIe NVME TLC 256GB SSD M.2 Drive	X	X	1CA51AA
HP PCIe NVME TLC 512GB SSD M.2 Drive	X	X	X8U75AA
HP 500GB 7200PRM SATA 6.0Gb/s 3.5" Hard Drive		X	QK554AA
HP 1TB 7200rpm SATA 6Gb/s 3.5" Hard Drive		X	QK555AA
HP 9.5mm G3 8/6/4 SFF G4 400 SFF/MT DVD Writer		X	1CA53AA



After Market Options

Input Devices	<u>DM</u>	<u>SFF</u>	<u>Part Number</u>
HP Wired Desktop 320K Keyboard	Х	X	9SR37AA
HP USB Business Slim CCID SmartCard Keyboard	Х	X	Z9H48AA
HP PS/2 Business Slim Keyboard		X	N3R86AA
HP Wired Desktop 320MK Mouse and Keyboard	Х	X	9SR36AA
HP USB Keyboard	Х	X	QY776AA
HP USB PS/2 Washable Keyboard & Mouse	X	X	BU207AA
HP Wireless Business Slim Keyboard and Mouse	Х	X	N3R88AA
HP Wired Desktop 320M Mouse	X	X	9VA80AA
HP USB Grey v2 Mouse (EMEA only)	Х	X	Z9H74AA
HP PS/2 Mouse		Х	QY775AA
HP USB Fingerprint Mouse	Х	Х	4TS44AA
HP USB 1000dpi Laser Mouse	Х	X	QY778AA
HP USB Mouse	X	X	QY777AA

System Memory	<u>DM</u>	<u>SFF</u>	<u>Part Number</u>
HP 32GB DDR4-2666 UDIMM		X	1C918AA
HP 4GB DDR4-3200 UDIMM		X	13L78AA
HP 8GB DDR4-3200 UDIMM		X	13L76AA
HP 16GB DDR4-3200 UDIMM		X	13L74AA
HP 32GB DDR4-3200 UDIMM		Х	13L72AA
HP 4GB DDR4-3200 SODIMM	X		13L79AA
HP 8GB DDR4-3200 SODIMM	X		13L77AA
HP 16GB DDR4-3200 SODIMM	X		13L75AA
HP 32GB DDR4-3200 SODIMM	X		13L73AA

After Market Options

Multimedia Devices	<u>DM</u>	<u>SFF</u>	<u>Part Number</u>
HP Business Headset v2	X	X	T4E61AA
HP S101 Speaker Bar	X	X	5UU40AA
HP UC Speaker Phone v2	X	Х	4VW02AA

Communication Devices	<u>DM</u>	<u>SFF</u>	<u>Part Number</u>
Intel® Ethernet I210-T1 GbE NIC		Х	E0X95AA

Security Devices		<u>SFF</u>	<u>Part Number</u>
HP Business PC Security Lock v3 Kit		Х	3XJ17AA
HP Dual Head Keyed Cable Lock	Х	Х	T1A64AA
HP Keyed Cable Lock 10mm	Х	Х	T1A62AA
HP Master Keyed Cable Lock 10mm	Х	Х	T1A63AA

Stands and Accessories	<u>DM</u>	<u>SFF</u>	<u>Part Number</u>
HP B250 PC Mounting Bracket	Х		8RA46AA
HP B300 PC Mounting Bracket	X		2DW53AA
HP B500 PC Mounting Bracket	X		2DW52AA
HP Quick Release Bracket 2	X		6KD15AA

I/O Devices	<u>DM</u>	<u>SFF</u>	<u>Part Number</u>
HP DisplayPort Port Flex IO v2	X	X	13L54AA
HP HDMI Port Flex IO v2	X	X	13L55AA
HP Type-C USB 3.1 Gen2 Port Flex IO v2		X	13L59AA
HP Type-C USB 3.1 Gen2 Port with 100W PD Flex IO v2	X		13L60AA
HP VGA Port Flex IO v2	X	X	13L53AA
HP Serial Port Flex IO v2	X	X	13L56AA
HP Serial Port Flex IO 2nd	X		13L57AA
HP PCIe x1 Parallel Port Card		X	N1M40AA
HP 800/600/400 G3 Serial/ PS/2 Adapter		X	1VD82AA

NOTE: For more detail on HP I/O Devices please refer to the HP FLEX IO Option Cards QuickSpecs. URL is: http://h20195.www2.hp.com/v2/GetDocument.aspx?docname=c06042607

© Copyright 2021 HP Development Company, L.P. All rights reserved.

The information contained herein is subject to change without notice. The only warranties for HP products are set forth in the express limited warranty statements accompanying such products. Nothing herein should be construed as constituting an additional warranty. HP shall not be liable for technical or editorial errors or omissions contained herein. Microsoft and Windows are registered trademarks or trademarks of Microsoft Corporation in the U.S. and/or other countries. Intel, Celeron, Core, Pentium are registered trademarks or trademarks of Intel Corporation in the U.S. and/or other countries. Bluetooth® is a trademark of its proprietor, used by HP, Inc. under license. USB Type-C™ and USB-C™ are trademarks of USB Implementers Forum. NVIDIA, GeForce and NVS are trademarks and/or registered trademarks of NVIDIA Corporation in the U.S. and other countries. AMD, Athlon, Ryzen and Radeon are trademarks of Advanced Micro Devices, Inc. ENERGY STAR is a registered trademark owned by the U.S. Environmental Protection Agency. DisplayPort™ and the DisplayPort™ logo are trademarks owned by the Video Electronics Standards Association (VESA®) in the United States and other countries. Wi-Fi is a registered trademark of Wi-Fi Alliance®.



Change Log

Date	Version History	Action	Description of Change
November 23, 2020	From v1 to v2	Addition	Environmental specs for DM
December 2, 2020	From v2 to v3	Update	HDMI versions to 2.0a in port flex sections
February 9, 2021	From v3 to v4	Addition	Sustainable Impact Specifications to Environmental & Industry section for DM
February 24, 2021	From v4 to v5	Update	RAID sentence in At a glance section
March 2, 2021	From v5 to v6	Update	Xerox specs and disclaimer updated in Software section
April 16, 2021	From v6 to v7	Correction	Typo in Power Supply section
May 4, 2021	From v7 to v8	Update	HP Smart Support and footnote added to software section
June 7, 2021	From v8 to v9	Addition	6 non PRO processors added to AMD Ryzen 4000 Series section
June 9, 2021	From v9 to v10	Update	Call outs and audio/multimedia settings updated
July 6, 2021	From v10 to v11	Removal	Intel® Wi-Fi 6 AX200 802.11ax 2x2 with Bluetooth® M.2 Combo Card
August 6, 2021	From v11 to v12	Update	System memory in AMO section updated
August 19, 2021	From v12 to v13	Update	Weights and dimensions, Power, Miscellaneous features, and Storage updated / 1TB 5400RPM 2.5in SATA HDD. added
August 26, 2021	From v13 to v14	Addition	Realtek 8852AE to Network section

